# Intermatic Pool & Spa Equipment and Solutions

Heat Pumps | Filters | Timers | Transformers | Load Centers | Pumps | Spa Air Blowers | Automation Systems



# A Trusted Partner, Now with Even More to Offer

For decades, professionals have trusted Intermatic to deliver reliable, easy-to-install solutions that enhance the pool and spa experience. Building on that legacy, we're excited to expand our pool and spa catalog with new equipment and solutions to support inground, above-ground, and soft-sided pool needs.

From filters and heat pumps to timer controls and safety transformers, we've got everything pool and spa professionals need to get the job done this season.

# New in Pool and Spa



Sand Filters



Cartridge Filters



Pool Pumps



Heat Pumps



Spa Air Blowers



Pool Cover Pumps



Sand Filter Systems



Cartridge Filter Systems



Optimizer Automation



Maintenance and Control

# Get to Know INTERMATIC

Founded in 1891, Intermatic has been serving customers in the electrical, pool and spa, HVAC/R, retail, and OEM markets for more than a century. We're a family-owned business with local values and a global reach.

Our extensive portfolio ranges from basic time switches and pool-spa controls to robust commercial lighting systems and industrial surge protection. From our U.S. headquarters, we strive to develop solutions that are simple to use and withstand the test of time, keeping quality, value, and reliability at the heart of everything we do.



Founded 1891



Headquarters Libertyville, Illinois



820+ (worldwide)



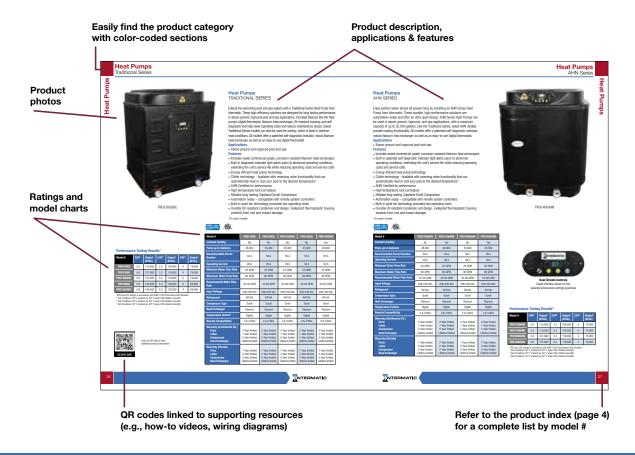
Manufacturing 882,487 ft<sup>2</sup> ISO Certified Facility in Juarez, Chihuahua (Mexico)



Global Network
Representatives
in 35+ countries
across six continents

# Inside this Catalog

Our product catalog is designed to provide you with all the information you need to make a purchasing decision. In addition to product photos, specs, and features, we've included QR codes within each section that link to related videos, articles, wiring diagrams, tutorials, and more.



# Visit Intermatic.com Today!

From product sell sheets and wiring diagrams to technical support and how-to content, **Intermatic.com** is your go-to resource for all things Intermatic.

We've recently updated our website to showcase the many markets and applications Intermatic solutions can be used in while putting loads of helpful resources at our customers' fingertips.

Along with this, we've created a unique interactive catalog experience that combines the look and feel of our printed catalog with dynamic videos, diagrams, articles, and more. It lets users browse the catalog, search for specific products, and print/share individual catalog pages from any computer or smart device.

Lastly, we've added a host of time-saving features like online chat support and a product cross-reference guide to get customers the answers they need as quickly as possible. Visit Intermatic.com today to see these exciting resources in action.





# **Table of Contents**

Sand Filters	6-11
Introduction	8
Complete 2-Speed Above-ground Systems  Complete Soft-Sided Systems	
Service Parts Breakdown	
Cartridge Filters	12-21
Introduction	
Standalone Cartridge Filters	14-15
Cartridge Filter Systems	
Service Parts Breakdown	18-21
Heat Pumps	22-29
Introduction	
Key Features	
ECO Series	
Traditional Series	26
AHN Series	
Service Parts Breakdown	28-29
Spa Air Blowers	30-33
Introduction	
Silent Twister Series	32
Service Parts Breakdown	33
Pool Pumps	34-39
Introduction	
2-Speed Pumps	
Variable Speed Pumps	
Service Parts Breakdown	38-39

Cover Pumps	40-43
Introduction	
WATERSPIDER® Series	42
G Series	43
Coming Soon	44-47
Introduction	
Optimizer Automation Systems	
Chemical Maintenance	
Wireless Controls	
Colutions	40.70
Solutions	
Introduction	
Mechanical Controls	
Mechanical Control Centers	
Load Centers	
Surge Protection	
Transformers	
Junction Boxes	
Wi-Fi Controls	
Electronic Controls	
Wireless Add-On Components	
Valve ActuatorsFreeze Protection Controls	
Remote Controls	
Air Switches Panel Mount Timers	
Specialty Controls	
Electronic Panel Mount Timers	
Accessories	



RC2000M.....52, 53, 54

RC2000 Series ......74

RC2163BFE.....

Symbols	42505-001
	42506-001
2T2483GR78	42507-001
2T2485GA78	42507-002
2T2502GA78	42508-001
2T2503A78	42509-001
6LV135279	42510-001
21T156A79	42511-001 42511-002
21T166A79 22T904A79	42512-001
107HB25479	42513-001
107HB25579	42514-001
1190008579	42515-001
119T26779	42516-001
119T34079	42517-001
1240006679	46066-001
12400139A79	55001-001
124-00140A79	55002-001
124T195279	55003-001
124T2411A79	55004-001
133RC114479	55005-001
143RC14079	55006-001
143RC15179	55007-001
143T13579	55008-001
143T13679 143T145A79	55010-001 62441PF-AQP1
156PB10398A79	62442X-APX2
156T1978A79	62551-AQP1
156T4042A79	62552-AQP1
156T6738A79	62553-AQP118
178PA28A70, 79	62556-AQP1
178T2479	62556-AQP818
178T26A79	62557-AQP118
438339	62558-AQP118
495139	62559-AQP1
5736-AQP118, 20, 21	62560-AQP1
691318, 20, 21	63000-0120
0883139	63001-0120
10000-ACC320, 21	63002-0120
10020-00120, 21	63003-01
10116-00133	63006-0120
1405239 1442138, 39	63007-01 63007-0220
15497-00233	63008-01
16021-HT128	63008-0220
19014-00139	63009-0120
19079-00118, 20, 21	63010-0120
19079-AQP118, 20, 21	63010-02
19084-00139	63040-01
19087-00239	63041-0120
21212-AOPI39	63042-0120
28001-SEAL20, 21	63056-0120
28004-00120, 21	63057-0120
28008-202020, 21	63058-0120
28008-AQP120, 21	63059-0120
28554-00133 28555-00133	63061-0120 63061-202020
28558-00133	63063-0120
28559-00133	63063-202020
28569-00133	65020-01
28570-00139	65022-01
28571-00239	65034-0120
28572-00139	67005-001
28573-00139	67059-001
28574-ACC18	67061-001
28576-00118, 20, 21	67111-001
28580-CR118, 20	67121-001
28580-DE118, 21	67122-001
28581-CR218, 20	68028-00118
28581-DE218, 21	68029-00118
28583-AQP118, 20, 21 28584-00118, 20, 21	69000-01 69013-001
28585-AQP118, 20, 21	69027-001
29595-00139	72005-XX
29596-00139	72008-XX
29859-00139	80001-002
29863-00139	80001-003
30255-T0128	80002-002
32199-00139	80003-002
42500-00119	
42501-00119	Α
42502-00119	
42502-00219	AHN Series
42503-00119	AHN SERIES
42504-00119	APA152P63100CFK

20, 2 20, 2 20, 2 20, 2 20, 2	20, 20, 20, 20, 20, 21, 21, 21, 221, 221, 22	21 18 21 221 221 18 18 338 338 338 338 338 338 338 338	A A A A A A A A A A A A A A A A A A A
	20,	38 18 21 18	AP Api Api
8, 2	20,  20,	21 18 21	AP AP AP AP
20, 2 20, 2 20, 2	21, 21, 21, 21,	18 18 38 38 38 38	AP AP AP AP AP
20, 2	21, 21, 	38 38 38 38	AP AP
20, 2	21, 20, 	38 21 38	CA
20, 2 20, 2 20, 2	21, 21, 21, 21,	38 38 38 38	DE DE
20, 2	21, 21,  21, 21,	38 38 38 38 38	DT: DT:
20, 2	۷١,	00	EC EC EC
18, 2		33 39 39 21	FC.
8, 2	20, 20,  20, 20,	21 21 39 39 21 21 33 33 33 33	GR GR GR GR GR GR GR GR
		28 27	GR GR GR

PA152SP3T150CFK16	GRPAHNOVLA28
PA152SP6316SFK9	GRPBLANKEXTCONTBRDAS-
PA152SP6319SFK9	BLY28
PA152SP63040DFK17	GRPCOMPECO55029
PA152SP63048TDFK17	GRPCOMPECO90029
PA152SP63150CFK16	GRPCONT28
PA152SP63200CFK16	GRPCONTREC055029
PA202SP6319SFK9	GRPCOPECMPPLG28
PA202SP6324SFK9	GRPDRAINKITECO55029
PA202SP63036DFK17	GRPECECO55029
PA202SP63048DFK17	GRPEHE2528
PA202SP63072DFK17	GRPEHE3028
	GRPFBECO55029
PA202SP63150CFK16	
PA202SP63200CFK16	GRPFMECO55029
PA202SP63250CFK16	GRPFR
PAP152SP3T36	GRPFUSEECO55029
PAP152SP6336	GRPHEECO55029
PAP202SP3T36	GRPHEECO90029
PAP202SP6336	GRPHPS410B28
PASF168	GRPHPSECO55029
PASF198	GRPINVBRDECO55029
PASF248	GRPINVBRDECO90029
PASFAL509	GRPLPS410B28
PASFAL759	GRPLPSECO55029
PC200043	GRPPCBOARDECO55029
PC4000A43	GRPPFPECO55029
pex Series14, 37	GRPPFPECO90029
pex Series Systems16	GRPQFB28
PEXVS16537	GRPRESVALVECO55029
PF024PRO15	GRPRESVALVECO90029
PF036PRO15	GRPSRVALVECO29
PF048PRO15	GRPTSECO55029
PF072PRO15	GRPTXVECO55029
PF100PRO14	GRPUNION28
PF150PRO14	GRPUNIONECO55029
PF151PRO14	GRPWFSECO55029
PF190PRO14	GRPWPS28
PF200PRO14	G Series43
PF250PRO14	
PF425PRO15	L
PF525PRO15	
PSPIDER40042	Long-Range Wireless Switch47
PSPIDER400A42	
PSPIDER400A42 PX152SP63110CFK16	М
	М
	M Mega Series15
PX152SP63110CFK16  CAT5-1FT28	
PX152SP63110CFK16	Mega Series15
PX152SP63110CFK16  CAT5-1FT28	Mega Series15
PX152SP63110CFK16  CAT5-1FT28	Mega Series15
PX152SP63110CFK16  CAT5-1FT28  COMBOConnect®63	Mega Series15
PX152SP63110CFK16  CAT5-1FT28  COMBOConnect®63	Mega Series
PX152SP63110CFK16  CXAT5-1FT28  COMBOConnect®63	Mega Series
PX152SP63110CFK16  CAT5-1FT28  COMBOConnect®63	Mega Series
PX152SP63110CFK16  CAT5-1FT28  COMBOConnect®63  DE Series15  E Series Systems17	Mega Series
PX152SP63110CFK16  CAT5-1FT28  COMBOConnect®63  DE Series15  EE Series Systems17  UT200LT	Mega Series
PX152SP63110CFK16  CAT5-1FT28  COMBOConnect®63  DE Series15  EE Series Systems17  UT200LT	Mega Series
PX152SP63110CFK16  CAT5-1FT28  COMBOConnect®63  DE Series15  EE Series Systems17  UT200LT	Mega Series
PX152SP63110CFK16  CAT5-1FT28  COMBOConnect®63  DE Series15  EE Series Systems17  UT200LT	Mega Series
PX152SP63110CFK16  CAT5-1FT28  COMBOConnect®63  DE Series15  DE Series Systems17  DIZCOLT76  DIZCOLT	Mega Series
PX152SP63110CFK16  CAT5-1FT28 COMBOConnect®63  DE Series15 DE Series Systems17 DT200LT76 DT200LT Series76  E  CO550	Mega Series
PX152SP63110CFK16  CAT5-1FT	Mega Series
PX152SP63110CFK16  CAT5-1FT28 COMBOConnect®63  DE Series15 DE Series Systems17 DT200LT	Mega Series
PX152SP63110CFK16  CAT5-1FT	Mega Series
PX152SP63110CFK	Mega Series
PX152SP63110CFK16  CAT5-1FT	Mega Series
PX152SP63110CFK	Mega Series

PB913N667	5
PB913N847	
PB914N7	
PB914N667	
PB914N84	
PE24GVA7	
PE24VA6	
PE1036	
PE1407	1
PE1536	7
PE153F6	7
PE153P6	
PE153PF6	
PE700 Series6	
PE723P6	
PE733P6 PE9537	
PE200006	
PE20000 Series6	
PE253006	
PE25300F6	
PE300006	
PE30000 Series6	8
PE30000T36	
PE353006	8
PF1000M52, 53, 5	
PF11007	
PF1100 Mechanical Series7	
PF11027	
PF1102M7	
PF1112T	
PF1200 Series7	
PF1222TB17	
PJB21756	
PJB41756	
PJB Series6	
PJBX521006	3
PRO1100AHN2	
PRO1100ARN2	7
PRO1100ARN2 PRO1100Q2	7
PRO1100ARN	7 7 6
PRO1100ARN	7 7 6 6
PR01100ARN	7 7 6 6 7
PR01100ARN	7 7 6 6 7
PRO1100ARN	7 7 6 6 7 7 6
PRO1100ARN	776667766
PRO1100ARN	7 7 6 6 6 7 7 6 6 2
PRO1100ARN	77666776622
PRO1100ARN	77666776622
PRO1100ARN	7766677662222
PRO1100ARN	776667766222222
PRO1100ARN	7766677662222222
PRO1100ARN	7766677662222222
PRO1100ARN	77666776622222222
PRO1100ARN	7766677662222222222
PRO1100ARN	77666776622222222222
PRO1100ARN	7766677662222222222222
PRO1100ARN	7766622222222222
PRO1100ARN	7766677666222222222222216
PRO1100ARN	776662222222222222
PRO1100ARN	776662222222222222222222222222222222222
PRO1100ARN	776667766622222222222222222222222222222
PRO1100ARN	7766677666222222222222222222222
PRO1100ARN	776662222222222222222222222222222222222
PRO1100ARN	776662222222222216622222
PRO1100ARN	776667766622222222222222222222222222222
PRO1100ARN	776667766222222222222222222222222222222

RC600 Series ......73 RC613.....73

RC613L.....73

RC613R .....73 RC939.....73

PB913N .....

75

14N/5	RC2343P174
14N6675	RC Series74
14N8475	
Series75	S
	3
4GVA71	
4VA69	Salt Chlorine Generator47
0366	Silent Twister Series32
4071	
5367	T
53F67	1
53P67	T100M52, 53, 54
53PF67	T100 Series15, 50, 51
00 Series65	T101M50
23P65	
33P65	T101P351
	T101P20151
5379	T101R351
	T101R20151
0000 Series68	T103M50
530068	
5300F68	T104M50
	T104M20150
000068	T104P351
0000 Series68	T104P20151
0000T368	T104R351
530068	
000M52, 53, 54	T104R20151
	T106M50
10072	T106P351
100 Mechanical Series72	T10000R52
10272	T10000R Serie52
102M72	
112T72	T10004R52
	T10004RT157
200 Series72	T10004RT357
202T72	T10006R52
222TB172	T10101R52
217563	
	T10404R52
417563	T10604R52
Series63	T12404R52
X5210063	T20000R53
1100AHN27	T21000R53
1100ARN27	
	T21000R Series53
1100Q26	T21001R53
1300Q26	T21004R53
1300QHC26	T30000R554
1400AHN27	T30000R Series54
1400ARN27	
	T30004R54
1500Q26	T30401R54
1500QHC26	T30404R54
10012032	T30604R54
100120SW32	T32404R54
15012032	
	T40000R455
150120SW32	T40000R Series55
20012032	T40000RT357
200120SW32	T40003RT357
100240332	T40004R55
1002403SW32	
	T40004RT157
150240332	T40004RT357
1502403SW32	T40404R55
200240332	T40604RT357
2002403SW32	Traditional Series26, 28
00056, 60, 61	
o Pump Series36	U
D62	
OS62	UNIBOOSTERAP36
0062	
00S62	UNi-boost Series36
0062	
	W
00S62	
0062	WaterSpider® Series42
Series62	
	WG1570-1079
	WG1573-10D79
	WP1000C79
	WP5100C79
G74	
F74	
1774	
27B74	
5074	

# Sand Filter Equipment

Simplify above-ground and soft-sided pool setups with our durable, high-efficiency sand filter systems. These easy-to-install solutions are perfect for residential pool and spa applications.



# Quiet, High-Performance Motor -

Enjoy the water without the hum of loud equipment noise thanks to the Totally Enclosed Fan-Cooled (TEFC) technology found within our sand filter solutions. This feature limits motor noise while protecting the filter from outdoor elements.

# Multiple Sizing Options -

Find the perfect fit for your above-ground or soft-sided pool with the multiple sand filter sizing options. Available in filter tank sizes ranging from 13" to 24" for improved performance.





# Comfortable Valve Adjustment -

An easy-to-operate 7-position multi-port control valve simplifies routine water maintenance tasks. Similarly, aboveground models include a 360-degree flange clamp to simplify plumbing during installation.

# Ready to Go -

Intermatic sand filter systems are available in multiple horsepower options and tank sizes to accommodate a wide variety of pool styles. Our largest capacity solution can turn over up to 36,000 gallons of water in 10 hours.







APASF16

# **Standard Sand Filters** STANDALONE FILTERS

Intermatic sand filter series for above-ground pools offers leading-edge technology for unparalleled efficiency, flow, and serviceability. The seven-position operating valve provides simple operation and dependability. The robust slotted laterals with rotational design allow for simple installation and outstanding performance.

### **Applications**

• Above-ground Pools and Inground Pools

- Seven-position operating valve for simple operation and dependability
- Rotational laterals provide full flow, limit maintenance needs
- Flange clamp design allows from 360-degree rotation, which simplifies plumbing
- Available extra-deep sand bed for longer filter runs
- Easy-to-read pressure gauge allows for quick performance assessment
- Constructed of corrosion proof reinforced thermoplastic tank for long service life
- Thermoplastic base for quick installation
- Drain valve for easy maintenance

Model #					Tank	Sight	Warranty		
	(Sq Ft)	(GPM)	6 Hours	8 Hours	10 Hours	Sand (lbs)	Size	Glass	
APASF16	1.40	35	16800	21000	25200	100	16"	Yes	1-Year limited
APASF19	1.80	40	19200	24000	28800	150	19"	Yes	1-Year limited
APASF24	2.30	60	22800	36000	43200	300	24"	Yes	1-Year limited



# **Sand Filter Systems**

# COMPLETE 2-SPEED ABOVE-GROUND SYSTEMS

We partnered our energy-efficient 2-speed Purflo pumps with our highly-effective sand filters. This complete solution will keep your pool cleaner with minimal maintenance. Intermatic sand filters offer leading edge technology for unparalleled efficiency, flow, and serviceability. The seven-position operating valve provides simple operation and dependability. The robust slotted laterals with rotational design allows for simple installation and outstanding performance.

### **Applications**

· Above-ground Pools

### **Features**

- 7-Position operating valve for simple operation and dependability
- Rotational laterals for full flow & simple maintenance
- Flange clamp design allows for 360 rotation and simple plumbing
- Extra-deep sand bed for longer filter runs
- Easy-to-read pressure gauge allows for quick performance assessment
- Includes air relief and pressure gauge
- Constructed of corrosion-proof reinforced thermoplastic tank for long service life
- 6 ft. cord with standard plug and a drain valve for easy maintenance
- Totally Enclosed Fan-Cooled TEFC pool pump technology
- Quiet and DOE compliant Purflo 2-speed self priming pump



APA202SP6319SFK

	HYER	724
	<i>//</i> T	17
	(←1	lĩ)
С	<b>W</b> I	//us
	CAST	20

Model #	Motor	Filter Area	Flow Rate	Turnover Capacity	y (Gallons)	Required	Tank	Sight	Warranty
	(HP)	(Sq Ft)	(GPM)	8 Hours	10 Hours	Sand (lbs)	Size	Glass	
APA152SP6316SFK	1 1/2	1.40	35	16800	21000	100	16"	Yes	1-Year limited
APA152SP6319SFK	1 1/2	1.80	40	19200	24000	150	19"	Yes	1-Year limited
APA202SP6319SFK	2	1.80	40	19200	24000	150	19"	Yes	1-Year limited
APA202SP6324SFK	2	2.30	60	28800	36000	300	24"	Yes	1-Year limited

# **Sand Filter Systems**

# COMPLETE SOFT-SIDED SYSTEMS

Intermatic sand filter and pump systems for soft-sided pools deliver unparalleled hydraulic performance and silent operation. They come with a complete accessory offering to make installation a breeze.

## **Applications**

• Soft-sided Pools

- 4-Way EZ-lock valve (APASFAL75)
- 4-way standard valve (APASFAL50)
- 6-360 degree slotted lateral (APASFAL75)
- Single manifold lateral (APASFAL50)
- Easy-to-read pressure gauge allows for quick performance assessment
- Constructed of corrosion-proof reinforced thermoplastic tank for long service life
- Totally Enclosed Fan-Cooled TEFC pool pump technology
- Includes 40mm fittings to work with all soft-sided & hard-wall pools

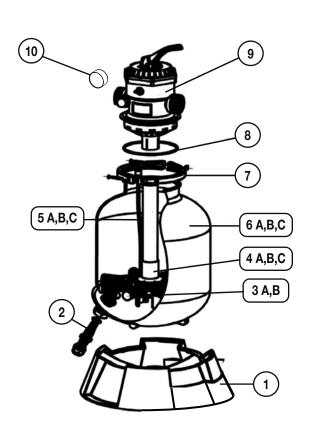


APASFAL50



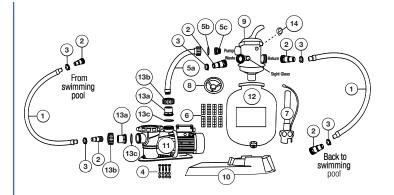
Model #	Motor	Flow Rate	Turnover Capacity (Gallor	ns)	Required			Tank	Sight	Warranty
	(HP)	(GPM)	8 Hours 10 Hours		Sand (lbs)	Size	Glass			
APASFAL50	1/2	30	14400	18000	45	13"	No	1-Year limited		
APASFAL75	3/4	45	21600	27000	75	15"	Yes	1-Year limited		





# 16"/19"/24" STANDALONE SAND TANKS SERVICE PARTS BREAKDOWN

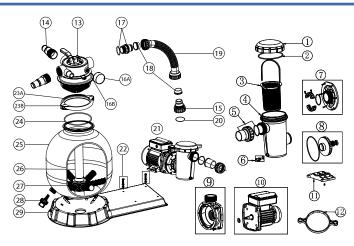
Ref. #	Part Number	Description	Quantity
1	65027-01	Sand filter / pump base	1
2	65010-01	Tank drain assembly	1
3A	65011-01	Laterals for 16" & 19" tanks (4 1/4" length)	8
3B	65012-01	Laterals for 24" tanks (7 3/8" length)	8
4A	65017-01	Center pipe for 16" tanks (17 5/8" length)	1
4B	65018-01	Center pipe for 19" tanks (21 1/8" length)	1
4C	65019-01	Center pipe for 24" tanks (27 3/4" length)	1
5A	65028-01	Air relief system 16"	1
5B	65029-01	Air relief system 19"	1
5C	65030-01	Air relief system 24"	1
6A	65031-01	Tank only 16"	1
6B	65032-01	Tank only 19"	1
6C	65033-01	Tank only 24"	1
7	65014-01	Flange clamp	1
8	65015-01	Tank body / valve o-ring	1
9	65016-01	7-Way valve	1
10	65025-01	Pressure gauge	1



# 2-SPEED COMPLETE SAND SYSTEMS SERVICE PARTS BREAKDOWN

Ref.#	Part Number	Description	Quantity
1	10020-001	6 ft. Hoses	2
2	65020-01	Hose barbs	5
3	65022-01	Hose clamps	5
4	65035-01	Hardware for pump:	1
		Bolts	4
		Nuts	4
		Washers	4
5a		Discharge hose	1
	65023-01HC	Tank hose 16"	
	65023-02HC	Tank hose 19"	
	65023-03HC	Tank hose 24"	
5b	65023-Oring	Discharge o-ring	1
5c	65023-Adapter	Discharge adapter	1
6		Lateral kit	1
	65011-01	Lateral kit 16" & 19"	
	65012-01	Lateral kit 24"	
7		Center pipe	1
	65017-01	Center pipe 16"	
	65018-01	Center pipe 19"	
	65019-01	Center pipe 24"	
8	65046-01	Neck fill centering funnel	1
9	65016-01	7- Way filter valve	1
10	65027-01	Sand filter & pump mounting tray	1
11		Pool pump	1
	72005-XXX	1.5 HP 2 Speed pool pump with switch	
	72008-XXX	2 HP 2 Speed pool pump with switch	
12		Filter tank	1
	65031-01	Filter tank 16"	
	65032-01	Filter tank 19"	
	65033-01	Filter tank 24"	
13	63061-01	Pump adapter kit (serial number before 19050)	1
13a	63061-2020	Pump adapter (serial number 19050 and after)	2
13b	63063-01	Pump adapter o-ring (serial number before 19050)	2
13c	63063-2020	Pump ddapter o-ring (serial number of 19050 and after)	2
14	65025-01	Pressure gauge	1
15	65014-01	Valve flange clamp with hardware	1





# AL75 SOFT-SIDED COMPLETE SAND SYSTEM SERVICE PARTS BREAKDOWN

Ref. #	Part Number	Description	Quantity
1	10061-ACC	AL75 Pump lid	1
2	10062-ACC	AL75 Pump lid o-ring	1
3	10063-ACC	AL75 Basket with handle	1
4	10064-ACC	AL75 Pump basket housing (pre-filter)	1
5	10065-ACC	AL75 Suction 1.5" union only	1
6	10066-ACC	AL75 Pool pump drain plug with o-ring	1
7	10067-ACC	AL75 Inter-locking kit set	1
8	10068-ACC	AL75 Impeller & shaft seal Kit	1
9	10069-ACC	AL75 Seal plate	1
10	10070-ACC	AL75 Motor kit set (.75hp)	1
11	10071-ACC	AL75 Pump base	1
12	10072-ACC	AL75 Key (tool) for pump lid	1
13	10073-ACC	AL75 4-Way valve	1
14	10074-ACC	AL75 32mm to 38mm Hose barb adapter with o-ring	4
15	10075-ACC	AL75 Valve inlet 1.5" union set with o-ring	1
16A	10076-ACC	AL75 Plastic pressure gauge with o-ring (40psi)	1
16B	10076-ACC2	AL75 Pressure gauge connector	1
17	10077-ACC	AL75 Hose adapter (pump discharge hose to valve inlet union)	1
18	10078-ACC	AL75 Rubber sleeve seal for hose	2
19	10079-ACC	AL75 Plastic hose from pump to filter with nuts	1
20	10080-ACC	AL75 Pump unions o-rings	2
21	10081-ACC	AL75 Complete pump	1
22	10082-ACC	AL75 Mounting hardware (pump to base)	2
23A	10083-ACC	AL75 Half clamps	1
23B	10083-ACC2	AL75 M6*50 Screw with nut for valve half clamp	1
24	10084-ACC	AL75 Valve half clamp o-ring	1
25	10085-ACC	AL75 Filter tank body	1
26	10086-ACC	AL75 Center pipe (15 3/4" long)	1
27	10087-ACC	AL75 Laterals (4.5" long)	6
28	10088-ACC	AL75 Filter tank drain plug set	1
29	10089-ACC	AL75 Combo (pump & filter) base	1
30	98118-001	AL75 40mm 1-1/2" Soft side pool adapter & o-ring (not shown)	2
32	10091-ACC	AL75 Capacitor (not shown)	2
33	10073-AQP1	AL75 Valve decal (not shown)	2
34	10030-ACC3	AL75 Hose clamps (not shown)	5



# AL50 SOFT-SIDED COMPLETE SAND SYSTEM SERVICE PARTS BREAKDOWN

Ref.#	Part Number	Description	Quantity
1	98100-001	4-Way valve	1
2	98101-001	Flange clamp	1
3	98102-001	O-ring	1
4	98103-001	Filter tank	1
5	98104-001	Center pipe assembly	1
6	98105-001	Drain plug	1
7	98106-001	Sand filter support	1
8	98107-001	Screw and nut	4
9	98108-001	0-ring	5
10	98109-001	Hose adaptor	5
11	98110-001	Hose clamp	2
12	98111-001	1 1/4" x 14" hose	1
13	98112-001	30 GPM Pump	1
14	98113-001	Neck fitting for sand fill	1
15	98114-001	Pressure gauge	1
16	98115-001	Plug with o-ring 1 1/2"	1
17	98116-001	Basket	1
18	98117-001	Bag of accessories (A-H)	1
19	98120-001	AL50 Pump lid o-ring	1
20	98119-001	AL50 Pump clear lid	1
21	98118-001	40 mm - 1-1/2" Soft Side Pool adapter & seal	2
22	98123-001	AL50 Capacitor (not shown) 12 uf	2



# Cartridge Filter Equipment

Promote pool cleanliness with our user-friendly cartridge filter solutions. These versatile filters remove dirt and debris while helping pool owners minimize equipment maintenance needs.



# Easy Installation and Maintenance

Simplify filter installations with an Intermatic cartridge filter. The universally compatible NPT setup provides hassle-free installation and maintenance.

# **Durable** Construction

Cartridge filters are built using corrosion-proof reinforced thermoplastic materials. This helps promote long service life and protects filter components from outdoor elements.



# **Quick Diagnostics** and Filter Replacement

Easy-to-read pressure gauges allow pool owners to confirm cartridge filter performance in seconds. Change filters in a snap using the unit's ½ turn secure-n-lock housing.

# Best-In-Class Water Sanitation -

Choose high-performance Diatomaceous Earth (DE) filters to maximize water purity. The eco-friendly solutions remove dirt and debris down to an impressive 5 microns.



# Contents

Standalone Cartridge Filters	14-15
Cartridge Filter Systems	16-17
Service Parts Breakdown	18-21



# Additional Solutions and Resources

Ready to get started? Scan the QR code to the right to view additional product information and resources on **Intermatic.com.** 





# **Apex Cartridge Standalone Filters**

**APEX SERIES** 

Remove dirt and debris down to 20 microns with our high performance Apex series cartridge filters. These eco-friendly solutions are an upgrade to standard sand filters and require minimal maintenance.

# **Applications**

• Inground and above-ground pool and spa

- Universally compatible NTP setup provides hassle-free installation and maintenance
- Constructed of corrosion proof reinforced thermoplastic tank for long service life.
- Single cartridge element
- 2" NPT female fittings
- Quick change cartridge filters with 1/2 turn secure-n-lock replacement
- Easy-to-read pressure gauge allows for quick performance assessment
- Works well with low speeds
- Manual air relief valve preinstalled from the factory
- Large drain plug

Model #	Description	Filter Area	Min Service	Filter Element	Rec. Flow	Turnove (Gallon	er Capac s)	ity	Max Flow	Turnov (Gallon	er Capad s)	city	Max Working	Replacement Filter	Warranty
		(Sq Ft)	Clearance	Height	(GPM)	6 Hour	8 Hour	10 Hour	Rate (GPM)	6 Hour	8 Hour	10 Hour	PSI		
APF100PR0	Apex Cartridge Filter (tall)	100	46"	34"	50	18000	24000	30000	100	36000	48000	60000	50	62553-AQP1	1-Year limited
APF150PR0	Apex Cartridge Filter (short)	150	39"	26 5/8"	75	27000	36000	45000	150	54000	72000	90000	50	62556-AQP1	1-Year limited
APF151PR0	Apex Cartridge Filter (tall)	150	46"	34"	75	27000	36000	45000	150	54000	72000	90000	50	62556-AQP8	1-Year limited
APF190PR0	Apex Cartridge Filter (tall)	190	46"	34"	95	34200	45600	57000	150	54000	72000	90000	50	62441PF-AQP1	1-Year limited
APF200PR0	Apex Cartridge Filter (tall)	200	46"	34"	100	36000	48000	60000	150	54000	72000	90000	50	62557-AQP1	1-Year limited
APF250PR0	Apex Cartridge Filter (tall)	250	46"	34"	125	45000	60000	75000	150	54000	72000	90000	50	62558-AQP1	1-Year limited

<sup>\*</sup>Flow rate & turnover capacity based on filter



# **Diatomaceous Earth (DE) Standalone Filters**

**DE SERIES** 

Remove dirt and debris down to 5 microns our high performance D.E. series filters. These eco-friendly solutions are an upgrade to standard sand filters and require minimal maintenance.

### **Applications**

· Above-ground and inground pool and spa

### Features

- Universally compatible NTP setup provides hassle-free installation and maintenance
- Single D.E. (Diatomaceous Earth) element
- 2" NPT female fittings
- Quick change cartridge filters with 1/2 turn secure-n-lock replacement
- Easy-to-read pressure gauge allows for quick performance assessment
- Works well with low speeds
- Large drain plug
- Constructed of corrosion proof reinforced thermoplastic tank for long service life
- Manual air relief valve pre-installed from the factory



Model #	Description	Filter Area (Sq	Min Service Clearance	Filter Element Height	D.E. Req.	Rec. Flow (GPM)	(Gallons)		Flow (Gallons)			Max Working PSI	Replacement Filter	Warranty		
		Ft)				(5)	6 Hour	8 Hour	10 Hour	(GPM)	6 Hour	8 Hour	10 Hour			
APF024PR0	D.E. Filter (tall)	24	46"	34"	3lbs	48	17280	23040	28800	60	21600	28800	36000	50	62551-AQP1	1-Year limited
APF036PR0	D.E. Filter (short)	36	39"	26 5/8"	3.5lbs	72	25920	34560	43200	90	32400	43200	54000	50	62559-AQP1	1-Year limited
APF048PR0	D.E. Filter (tall)	48	46"	34"	4.5lbs	96	34560	46080	57600	120	43200	57600	72000	50	62560-AQP1	1-Year limited
APF072PR0	D.E. Filter (tall)	72	46"	34"	6.5lbs	144	51840	69120	86400	150	54000	72000	90000	50	62552-AQP1	1-Year limited

<sup>\*</sup>Flow rate & turnover capacity based on filter

# Mega Cartridge Filter

# MEGA SERIES

Remove dirt and debris down to 20 microns with our high performance 4-element Mega Series cartridge filters. These environmentally-friendly solutions are an upgrade to standard sand filters and require minimal maintenance.

# **Applications**

• Inground pool and spa

- Universally compatible NTP setup provides hassle-free installation and maintenance
- Quad cartridge elements provide extra dirt-holding capacity & superior flow
- Unionized 2" connectors
- Easy-to-read pressure gauge allows for quick performance assessment
- Works well with low speeds
- No backwashing required
- Large drain plug
- Constructed of corrosion proof reinforced thermoplastic tank for long service life



Model #	Description	Area	Min Service	Filter Element		Flow	Turnover Capacity (Gallons)		Flow (Gallons)			Turnover Capacity (Gallons)		Replacement Filter	Warranty	
		(Sq Ft)	Clearance	Height		(GPM)	6 Hour	8 Hour	10 Hour	Rate (GPM)	6 Hour	8 Hour	10 Hour	PSI		
APF425PR0	Mega Cartridge Filter	425	57"	25"	4	150	54000	72000	90000	150	54000	72000	90000	50	42507-001	1-Year limited
APF525PR0	Mega Cartridge Filter	525	71"	32 3/4"	4	150	54000	72000	90000	150	54000	72000	90000	50	42507-002	1-Year limited

<sup>\*</sup> Flow rates above 150GPM are not recommended



<sup>\*\*</sup>Larger sizes reduce maintenance by extending the time between required cartridge element cleaning (APF525PRO)



APA152P63100CFK

# **Apex Cartridge Filter Systems**

APEX SERIES SYSTEMS

This solution combines an energy-efficient two-speed Purflo pump with a highly effective Apex Series cartridge filter to remove dirt and debris down to 20 microns.

# **Applications**

Above-ground pool and spa

- Quiet and DOE compliant Purflo two-speed pump
- Single cartridge element
- Totally Enclosed Fan-Cooled (TEFC) pool pump technology
- Quick change cartridge filters with 1/2 turn secure-n-lock replacement
- Easy-to-read pressure gauge allows for quick performance assessment
- Self-Priming Pump
- No backwashing required
- Large drain plug
- Constructed of corrosion proof reinforced thermoplastic tank for long service life
- Manual air relief valve pre-installed from the factory and a 3 ft cord with a twist-lock plug
  or 6ft cord with standard plug

Model #	Description	Filter Area	Min Service	Filter Element	Rec. Flow	Turno (Gallo	ver Capa ns)	acity	Max Flow	Turno (Gallo	ver Capa ns)	city	Max Working	Replacement Filter	Warranty
		(Sq Ft)	Clearance	Height	(GPM)	6 Hour	8 Hour	10 Hour	Rate (GPM)	6 Hour	8 Hour	10 Hour	PSI		
APA152P63100CFK	Apex Cartridge Filter (tall) with 1.5 HP Pump	100	46"	34"	50	18000	24000	30000	100	36000	48000	60000	50	62553-AQP1	1-Year limited
APX152SP63110CFK	Apex Cartridge Filter Keyed (tall) with 1.5 HP Pump	110	46"	34"	55	19800	26400	33000	110	39600	52800	66000	50	62442X-APX2	1-Year limited
APA152SP3T150CFK	Apex Cartridge Filter (tall) with 1.5 HP Pump	150	46"	34"	75	27000	36000	45000	150	54000	72000	90000	50	62556-AQP8	1-Year limited
APA152SP63150CFK	Apex Cartridge Filter (tall) with 1.5 HP Pump	150	46"	34"	75	27000	36000	45000	150	54000	72000	90000	50	62556-AQP8	1-Year limited
APA202SP63150CFK	Apex Cartridge Filter (tall) with 2 HP Pump	150	46"	34"	75	27000	36000	45000	150	54000	72000	90000	50	62556-AQP8	1-Year limited
APA152SP63200CFK	Apex Cartridge Filter (tall) with 1.5 HP Pump	200	46"	34"	100	36000	48000	60000	150	54000	72000	90000	50	62557-AQP1	1-Year limited
APA202SP63200CFK	Apex Cartridge Filter (tall) with 2 HP Pump	200	46"	34"	100	36000	48000	60000	150	54000	72000	90000	50	62557-AQP1	1-Year limited
APA202SP63250CFK	Apex Cartridge Filter (tall) with 2 HP Pump	250	46"	34"	125	45000	60000	75000	150	54000	72000	90000	50	62558-AQP1	1-Year limited

<sup>\*</sup>Flow rate & turnover capacity based on filter



# **Diatomaceous Earth (DE) Filter Systems**

DE SERIES SYSTEMS

This solution pairs an energy-efficient two-speed Purflo pump with our best-in-class D.E. filter to remove dirt and debris down to 5 microns. The hybrid solution ensures the highest pool sanitation with minimal maintenance.

# **Applications**

Above-ground pools

- Quiet and DOE compliant Purflo 2 speed pump
- Single D.E. (Diatomaceous Earth) element
- Totally Enclosed Fan-Cooled (TEFC) pool pump technology
- Quick change cartridge filters with 1/2 turn secure-n-lock replacement
- Easy-to-read pressure gauge allows for quick performance assessment
- Self-Priming Pump
- Large drain plug
- Constructed of corrosion proof reinforced thermoplastic tank for long service life
- Manual air relief valve pre-installed from the factory and a 6 ft. cord with a standard plug

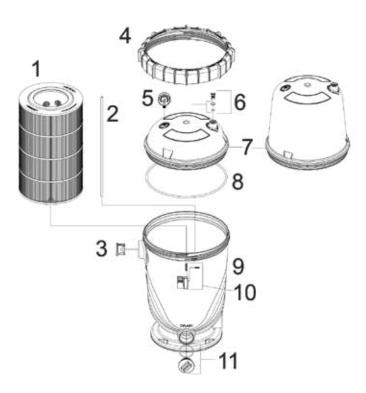


APA202SP63048DFK

Model #	Description	Filter Area (Sq	Min Service Clearance	Filter Element Height	D.E. Req.	Rec. Flow (GPM)	Turnov (Gallor	ver Capa ns)	acity	Max Turnover Capacity Flow (Gallons) Rate			city	Max Working PSI	Replacement Filter	Warranty
		Ft)				, ,	6 Hour	8 Hour	10 Hour	(GPM)	6 Hour	8 Hour	10 Hour			
APA202SP63036DFK	D.E. Filter (tall) with 2 HP Pump	36	46"	34"	3.5lbs	72	25920	34560	43200	90	32400	43200	54000	50	62552-AQP1	1-Year limited
APA152SP63040DFK	D.E. Filter (tall) with 1.5 HP Pump	40	39"	26 5/8"	4lbs	80	28800	38400	48000	100	36000	48000	60000	50	62549-AQP1	1-Year limited
APA152SP63048TDFK	D.E. Filter (tall) with 1.5 HP Pump	48	46"	34"	4.5lbs	96	34560	46080	57600	120	43200	57600	72000	50	62560-AQP1	1-Year limited
APA202SP63048DFK	D.E. Filter (tall) with 2 HP Pump	48	46"	34"	4.5lbs	96	34560	46080	57600	120	43200	57600	72000	50	62560-AQP1	1-Year limited
APA202SP63072DFK	D.E. Filter (tall) with 2 HP Pump	72	46"	34"	6.5lbs	144	51840	69120	86400	150	54000	72000	90000	50	62552-AQP1	1-Year limited

<sup>\*</sup>Flow rate & turnover capacity based on filter





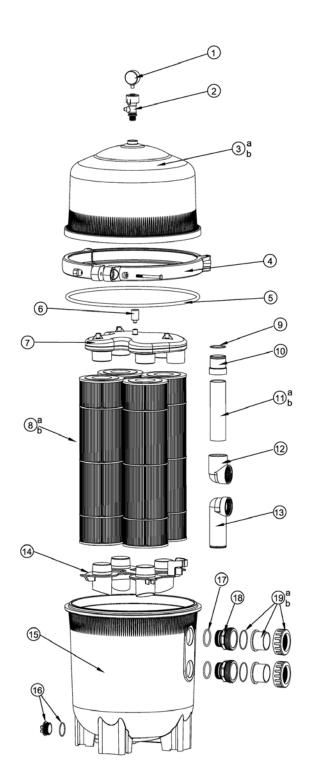
# **APEX SERIES SERVICE PARTS BREAKDOWN**

Ref#	Part #	Description	Qty
1A	62553-AQP1	100 Sq Ft (Tall) Pro Filter Cartridge	1
1B	62556-AQP1	150 Sq Ft (Short) Pro Filter Cartridge	1
1C	62556-AQP8	150 Sq Ft (Tall) Pro Filter Cartridge	1
1D	62557-AQP1	200 Sq Ft (Tall) Pro Filter Cartridge	1
1E	62441PF-AQP1	190 Sq Ft (Tall) Pro Filter Cartridge	1
1F	62558-AQP1	250 Sq Ft (Tall) Pro Filter Cartridge	1
2A	68028-001	Breather Tube - Low Pro Tank	1
2B	68029-001	Breather Tube - High Pro Tank	1
3	28584-001	Flow Diverter	1
4	28576-001	Locking Ring	1
5	6913	Filter Tank Pressure Gauge	1
6	28585-AQP1	Air Relief Valve Assembly (includes 0-ring)	1
7A	28580-CR1	Filter Top Low Pro Tank	1
7B	28581-CR2	Filter Top High Pro Tank	1
8A	19079-001	Filter Tank Large/Small Oring Kit (includes Lubricant)	1
8B	19079-AQP1	Master O-ring kit (includes O-rings for entire filter)	1
9	28574-ACC	Filter Base	1
10	5736-AQP1	Filter Safety Latch Assembly (includes screws)	1
11	28583-AQP1	Drain Plug Assembly - 2" (includes O-ring)	1

# **DE SERIES SERVICE PARTS BREAKDOWN**

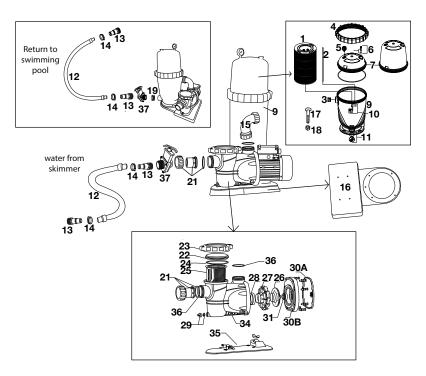
Ref#	Part #	Description	Qty
1A	62551-AQP1	24 Sq Ft (Tall) Pro Filter DE Cartridge	1
1B	62559-AQP1	36 Sq Ft (Short) Pro Filter DE Cartridge	1
1C	62552-AQP1	36 Sq Ft (Tall) Pro Filter DE Cartridge	1
1D	62560-AQP1	48 Sq Ft (Tall) Pro Filter DE Cartridge	1
1E	62552-AQP1	72 Sq Ft (Tall) Pro Filter DE Cartridge	1
2A	68028-001	Breather Tube - Low Pro Tank	1
2B	68029-001	Breather Tube - High Pro Tank	1
3	28584-001	Flow Diverter	1
4	28576-001	Locking Ring	1
5	6913	Filter Tank Pressure Gauge	1
6	28585-AQP1	Air Relief Valve Assembly (includes 0-rings)	1
7A	28580-DE1	Filter Top Low Pro Tank	1
7B	28581-DE2	Filter Top High Pro Tank	1
8A	19079-001	Filter Lid O-ring only	1
8B	19079-AQP1	Master O-ring kit (includes O-rings for entire filter)	1
9	28574-ACC	Filter Base	1
10	5736-AQP1	Filter Safety Latch Assembly (includes screws)	1
11	28583-AQP1	Drain Plug Assembly - 2" (includes O-ring)	1





# **MEGA SERIES SERVICE PARTS BREAKDOWN**

	ENIES SENVICE PANTS	- 	
Ref #	Part #	Description	Qty
1	42500-001	Pressure Gauge	1
2	42501-001	Manual Air Relief Assembly	1
3A	42502-001	Upper Filter Body (425)	1
3B	42502-002	Upper Filter Body (525)	1
4	42503-001	Clamp System	1
5	42504-001	0-Ring	1
6	42505-001	Air Relief Filter	1
7	42506-001	Top Manifold	1
8A	42507-001	Cartridge Element (425)	4
8B	42507-002	Cartridge Element (525)	4
9	42508-001	0-Ring	1
10	42509-001	Adapter	1
11A	42510-001	Outlet Pipe	1
12	42511-001	Outlet Elbow	1
13	42511-002	Inlet Elbow	1
14	42512-001	Bottom Seal Plate	1
15	42513-001	Lower Filter Body	1
16	42514-001	1 ½" Drain Plug w/ O-Ring	1
17	42515-001	0-Ring	2
18	42516-001	Bulkhead Fitting	2
19A	42517-001	Union Connection Kit	2

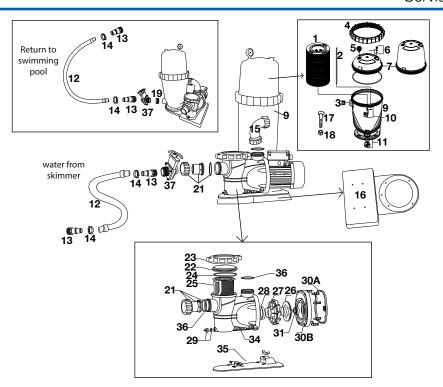


# **APEX SYSTEM SERVICE PARTS BREAKDOWN**

Ref#	Part #	Description	Qty
1A	62553-AQP1	100 Sq Ft (tall) Pro Filter Element	1
1B	62442X-APX2	110 Sq Ft (tall) Pro Filter Element W/Key	1
1C	62556-AQP8	150 Sq Ft (tall) Pro Filter Element	1
1D	62557-AQP1	200 Sq Ft (tall) Pro Filter Element	1
1E	62558-AQP1	250 Sq Ft (tall) Pro Filter Element	1
2A	68028-001	Breather Tube Low-Pro tank	1
2B	68029-001	Breather Tube High-Pro tank	1
3	28584-001	Flow Diverter	1
4	28576-001	Locking Ring	1
5	6913	Filter Tank Pressure Gauge	1
6	28585-AQP1	Air Relief Valve Assembly Replacement Kit	1
7A	28580-CR1	Filter Top Low Pro Tank	1
7B	28581-CR2	Filter Top High Pro Tank	1
8A	19079-001	Filter Lid O-ring only	1
8B	19079-AQP1	Master O-ring kit (includes o-rings for entire filter)	1
9A	FCABSE-ACC	Cartridge filter base assembly	1
9B	FCABSEK2-ACC	Keyed (X-Key) Cartridge filter base assembly	1
10	5736-AQP1	Filter Safety Latch Assembly (includes screws)	1
11	28583-AQP1	Drain Plug Assembly - 2" (includes O-ring)	1
12	10020-001	Black 6 foot hose (pool to filter/filter to pool)	2
13	65020-01	Universal Hose Barb Adapter for 15-125" hoses	5
14	65022-01	Hose Clamp	5
15A	28008-AQP1	Sweep 90 Pump to Filter Unionized System (Before serial number 19050)	1
15B	28008-2020	Sweep 90 Pump to Filter Unionized System (After serial number 19050)	1
15C	28001-SEAL	Flat seal required for Sweep 90 Pump Unionized system (28008-AQP1 & 28008-2020)	1
16	10000-ACC3	Filter/Pump Base Tray	1
17	67059-001	Bolt-Hex HD 5/16 x 2 for Filter base/pump	8

Ref #	Part #	Description	Qty
18	67061-001	Nut 5/16 for Filter base/pump	8
19	28004-001	2" - 1.5" Reducer Fitting	1
20A	72005-XX	1.5 HP 2 -Speed Pool Pump	1
20B	72008-XX	2 HP 2 - Speed Pool Pump	1
21	63061-01	Union Adapter Kit to 1-1/2"	1
22	63057-01	Clear Basket Cover	1
23	63056-01	Basket Locking Ring	1
24	63059-01	Filter Basket Lid 0-ring	1
25	63058-01	Filter Basket	1
26	63008-02	Impeller 1.5 and 2 HP Pool Pumps	1
27	63007-02	Diffuser 1.5 and 2 HP Pool Pumps	1
28	63006-01	Diffuser seal	1
29A	63001-01	Drain plug	1
29B	63002-01	Drain plug 0-ring	1
30A	63010-01	Seal Plate 0-ring	1
30B	63010-02	Seal Plate	1
31	63009-01	Shaft seal	1
32	63041-01	Capacitor for 1.5 HP and 2 HP Pool Pumps (Single Speed)	1
33	63042-01	Capacitor for 1.5 HP and 2 HP Pool Pumps (Two Speed)	1
34	65034-01	Pump Main Wet-end Housing Only	1
35	63000-01	Pump Base	1
36A	63063-01	Union O-ring (Before serial number 19050)	1
36B	63063-2020	Union O-ring (After serial number 19050)	1
37	69000-01	Shut-off valve	1





# DE SYSTEM SERVICE PARTS BREAKDOWN

Ref#	Part #	Description	Qty
1A	62553-AQP1	100 Sq Ft (tall) Pro Filter Element	1
1B	62442X-APX2	110 Sq Ft (tall) Pro Filter Element W/Key	1
1C	62556-AQP8	150 Sq Ft (tall) Pro Filter Element	1
1D	62557-AQP1	200 Sq Ft (tall) Pro Filter Element	1
1E	62558-AQP1	250 Sq Ft (tall) Pro Filter Element	1
2A	68028-001	Breather Tube Low-Pro tank	1
2B	68029-001	Breather Tube High-Pro tank	1
3	28584-001	Flow Diverter	1
4	28576-001	Locking Ring	1
5	6913	Filter Tank Pressure Gauge	1
6	28585-AQP1	AIR RELIEF VALVE ASSEMBLY REPLACEMENT KIT	1
7A	28580-DE1	Filter Top Low Pro Tank	1
7B	28581-DE2	Filter Top High Pro Tank	1
8A	19079-001	Filter Lid O-ring only	1
8B	19079-AQP1	Master O-ring kit (includes o-rings for entire filter)	1
9A	FCABSE-ACC	Cartridge filter base assembly	1
9B	FCABSEK2-ACC	Keyed (X-Key) Cartridge filter base assembly	1
10	5736-AQP1	Filter Safety Latch Assembly (includes screws)	1
11	28583-AQP1	Drain Plug Assembly - 2" (includes O-ring)	1
12	10020-001	Black 6 foot hose (pool to filter/filter to pool)	2
13	65020-01	Universal Hose Barb Adapter for 15-125" hoses	5
14	65022-01	Hose Clamp	5
15A	28008-AQP1	Sweep 90 Pump to Filter Unionized System (Before serial number 19050)	1
15B	28008-2020	Sweep 90 Pump to Filter Unionized System (After serial number 19050)	1
15C	28001-SEAL	Flat seal required for Sweep 90 Pump Unionized system (28008-AQP1 & 28008-2020)	1

D 4 !!	<b>-</b>		
Ref #	Part #	Description	Qty
16	10000-ACC3	Filter/Pump Base Tray	1
17	67059-001	Bolt-Hex HD 5/16 x 2 for Filter base/pump	8
18	67061-001	Nut 5/16 for Filter base/pump	8
19	28004-001	2" - 1.5" Reducer Fitting	1
20A	72005-XX	1.5 HP 2 -Speed Pool Pump	1
20B	72008-XX	2 HP 2 - Speed Pool Pump	1
21	63061-01	Union Adapter Kit to 1-1/2"	1
22	63057-01	Clear Basket Cover	1
23	63056-01	Basket Locking Ring	1
24	63059-01	Filter Basket Lid O-ring	1
25	63058-01	Filter Basket	1
26	63008-02	Impeller 1.5 and 2 HP Pool Pumps	1
27	63007-02	Diffuser 1.5 and 2 HP Pool Pumps	1
28	63006-01	Diffuser seal	1
29A	63001-01	Drain plug	1
29B	63002-01	Drain plug O-ring	1
30A	63010-01	Seal Plate O-ring	1
30B	63010-02	Seal Plate	1
31	63009-01	Shaft seal	1
32	63041-01	Capacitor for 1.5 HP and 2 HP Pool Pumps (Single Speed)	1
33	63042-01	Capacitor for 1.5 HP and 2 HP Pool Pumps (Two Speed)	1
34	65034-01	Pump Main Wet-end Housing Only	1
35	63000-01	Pump Base	1
36A	63063-01	Union O-ring (Before serial number 19050)	1
36B	63063-2020	Union O-ring (After serial number 19050)	1
37	69000-01	Shut-Off Valve	1

# Heat Pump Equipment

Keep water temperatures at the perfect level with a high-performance Heat Pump from Intermatic. Our ECO, Traditional and AHN Series solutions help homeowners extend the pool and spa season by providing reliable, energy-efficient temperature control.



# **Above-Ground Pools** —

The compact ECO Series offers performance and efficiency through its unique inverter technology. Automatic temperature-based adjustment and a twin rotary inverter compressor help reduce seasonal electrical costs by 30-50%.

# **Inground** Pools -

Heat inground pools of up to 45,000 gallons with our Traditional Series Heat Pumps. These workhorse solutions include a spiral titanium heat exchanger for improved efficiency and durability.





# **Spas**

A simple digital interface with dual climate controls helps homeowners maintain the perfect water temperature in both pool and spa environments.

# **Automated** Self-Diagnostics

Traditional and AHN models include self-diagnostic tools to monitor changes in performance and hydraulic levels, which helps lower operating costs and reduce maintenance issues.





Key Features	24
ECO Series	25
Traditional Series	26
AHN Series	27
Service Parts Breakdown	28-29


# Additional Solutions and Resources

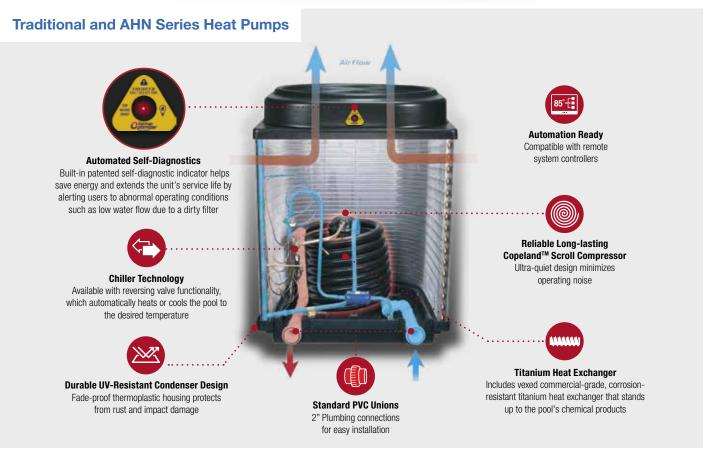
Ready to get started? Scan the QR code to the right to view additional product information and resources on **Intermatic.com**.



# **Key Features**

Balancing energy efficiency and quiet performance, our heat pumps are built to limit maintenance issues and provide reliable temperature control.







# **Inverter Heat Pumps** ECO SERIES

Prioritize efficiency when heating your pool with an ECO Series Inverter Heat Pump from Intermatic. At startup, the ECO inverter will run at full capacity to rapidly heat the pool. Once the heater reaches the desired temperature, it will automatically begin to reduce its speed and make adjustments to maintain the correct water temperature, saving money in energy costs. The ECO Series is designed to accommodate above-ground pools of up to 24,000 gallons and includes a digital temperature control for added convenience.

### **Applications**

· Above-ground Pools

### **Features**

- Energy-efficient inverter compressor technology 50% Higher energy savings (average COP 8 at 50% capacity)
- The riffled titanium tube heat exchanger increases the surface area by 30% and stands up to the pools chemical products
- Includes built-in Soft Start technology. When the heat pump turns on, the
  current gradually increases to the rated running current in under 2 minutes,
  limiting the large initial inrush current often associated with motor start-up.
  This avoids putting extra demand on home electrical systems and appliances,
  compared to traditional heat pumps, which start at high currents and have
  higher energy consumption.
- Small footprint Ideal for compact space
- · AHRI Certified for performance
- C.O.P. level as high as 13.6 when the Heat Pump is in maintain mode
- Twin rotary DC inverter compressor reduces vibration for super quiet operation
- 40% quieter than standard Heat Pump scroll compressor technology. Sound level as low as 36dB when maintaining pool temperature.
- Durable UV-resistant condenser unit design
- Fadeproof thermoplastic housing protects from rust and impact damage



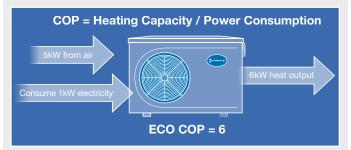


Model #	EC0550	EC0900
Pools up to (Gallons)	16,000	24,000
Recommended Circuit Breaker	30 A	30 A
Operating Current	15.5 A	26 A
Recommended Water Flow Rate	25-40 GPM	33-50 GPM
Input Voltage	208-230 VAC	208-230 VAC
Refrigerant	R410A	R410A
Compressor Type	Inverter	Inverter
Heat Exchanger	Titanium	Titanium
Temperature Control	Digital	Digital
Remote Compatibility	2 Wire	2 Wire
Warranty (Continental US ) Parts Labor Compressor Heat Exchanger	2-Year limited 1-Year limited 2-Year limited 5-Year limited	2-Year limited 1-Year limited 2-Year limited 5-Year limited

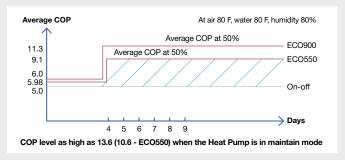


# What is the Coefficient of Performance (COP) and how does it affect operating costs?

In heat pumps and related systems, the Coefficient of Performance or COP refers to the ratio of heat delivered compared to the amount of energy required to produce that heat. A high COP indicates that a system is operating efficiently. In practice, the higher a heat pump's COP is, the less it will cost to operate.



# 50% Higher Energy Savings



# **Performance Testing Results\***

Model #	COP <sup>1</sup>	Output <sup>1</sup> (BTUs)	COP <sup>2</sup>	Output <sup>2</sup> (BTUs)	COP <sup>3</sup>	Output <sup>3</sup> (BTUs)
EC0550	5.9	50,000	5.5	47,000	4.1	29,000
EC0900	6	90,000	5.7	85,000	4.3	43,000

- \*BTU and COP ratings in accordance with AHRI 1160 Performance Test Standard
- <sup>1</sup> Test Conditions: 80° F ambient air, 80° F water, 80% Relative Humidity <sup>2</sup> Test Conditions: 80° F ambient air, 80° F water, 63% Relative Humidity
- <sup>3</sup> Test Conditions: 50° F ambient air, 80° F water, 63% Relative Humidity





PR01500QHC

# **Heat Pumps**TRADITIONAL SERIES

Extend the swimming pool and spa season with a Traditional Series Heat Pump from Intermatic. These high-efficiency solutions are designed for long-lasting performance in above-ground, inground pool and spa applications. Included features like the heat pump's digital thermostat, titanium heat exchanger, UV-resistant housing, and self-diagnostic tool help lower operating costs and reduce maintenance issues. Select Traditional Series models can also be used for cooling, which is ideal in extreme heat conditions. All models offer a patented self-diagnostic indicator, robust titanium heat exchanger as well as an easy-to-use digital thermostat.

## **Applications**

· Above-ground and inground pool and spa

### Foaturo

- Includes vexed commercial-grade, corrosion-resistant titanium heat exchangers
- Built-in diagnostic indicator light alerts users to abnormal operating conditions, extending the unit's service life while reducing operating costs and service calls
- · Energy efficient heat pump technology
- Chiller technology Available with reversing valve functionality that can automatically heat or cool your pool to the desired temperature\*
- AHRI Certified for performance
- High temperature lock out feature
- Reliable long-lasting Copeland Scroll Compressor
- Automation ready compatible with remote system controllers
- Built-in quiet fan technology promotes low operating noise
- Durable UV-resistant condenser unit design. Fadeproof thermoplastic housing protects from rust and impact damage

\*On select models





Model #	PR01100Q	PR01300Q	PR01300QHC	PR01500Q	PR01500QHC
Includes Cooling	No	No	Yes	No	Yes
Pools up to (Gallons)	28,000	35,000	35,000	45,000	45,000
Recommended Circuit Breaker	40 A	50 A	50 A	50 A	50 A
Operating Current	26 A	29 A	29 A	32 A	32 A
Minimum Water Flow Rate	25 GPM				
Maximum Water Flow Rate	80 GPM				
Recommended Water Flow Rate	45-55 GPM	45-60 GPM	45-60 GPM	50-65 GPM	50-65 GPM
Input Voltage	208-230 VAC				
Refrigerant	R410A	R410A	R410A	R410A	R410A
Compressor Type	Scroll	Scroll	Scroll	Scroll	Scroll
Heat Exchanger	Titanium	Titanium	Titanium	Titanium	Titanium
Temperature Control	Digital	Digital	Digital	Digital	Digital
Remote Compatibility	2 & 3 Wire				
Warranty (Continental US ) Parts Labor Compressor Heat Exchanger	2-Year limited 1-Year limited 5-Year limited Lifetime limited				
Warranty (Florida) Parts Labor Compressor Heat Exchanger	7-Year limited 2-Year limited 5-Year limited Lifetime limited				



**Dual Climate Controls** 

Digital interface allows for two separate temperature settings (pool/spa)

## **Performance Testing Results\***

Model #	COP1	Output <sup>1</sup> (BTUs)	COP <sup>2</sup>	Output <sup>2</sup> (BTUs)	COP <sup>3</sup>	Output <sup>3</sup> (BTUs)
PR01100Q	5.5	110,000	5.3	104,000	4	74,000
PR01300Q	5.8	127,000	5.3	118,000	4	79,000
PR01300QHC	5.8	127,000	5.2	118,000	4	79,000
PR01500Q	5.6	140,000	5.3	130,000	4	84,000
PR01500QHC	5.6	140,000	5.3	130,000	4	84,000

\*BTU and COP ratings in accordance with AHRI 1160 Performance Test Standard

<sup>1</sup> Test Conditions: 80° F ambient air, 80° F water, 80% Relative Humidity

<sup>2</sup> Test Conditions: 80° F ambient air, 80° F water, 63% Relative Humidity

<sup>3</sup> Test Conditions: 50° F ambient air, 80° F water, 63% Relative Humidity

# **Heat Pumps**

# AHN SERIES

Enjoy perfect water temps all season long by installing an AHN Series Heat Pump from Intermatic. These durable, high-performance solutions are automation-ready and offer an ultra-quiet design. AHN Series Heat Pumps can be used in above-ground, inground, and spa applications, with a maximum capacity of up to 35,000 gallons. Like the Traditional Series, select AHN models provide cooling functionality. All models offer a patented self-diagnostic indicator, robust titanium heat exchanger as well as an easy-to-use digital thermostat.

### **Applications**

· Above-ground and inground pool and spa

### **Features**

- Includes vexed commercial-grade, corrosion-resistant titanium heat exchangers
- Built-in patented self-diagnostic indicator light alerts users to abnormal operating conditions, extending the unit's service life while reducing operating costs and service calls
- · Energy efficient heat pump technology
- Chiller technology Available with reversing valve functionality that can automatically heat or cool your pool to the desired temperature\*
- AHRI Certified for performance
- High temperature lock out feature
- Reliable long-lasting Copeland Scroll Compressor
- Automation ready compatible with remote system controllers
- Built-in quiet fan technology promotes low operating noise
- Durable UV-resistant condenser unit design. Fadeproof thermoplastic housing protects from rust and impact damage

\*On select models





Model #	PR01100AHN	PR01100ARN	PR01400AHN	PR01400ARN
Includes Cooling	No	Yes	No	Yes
Pools up to (Gallons)	28,000	28,000	35,000	35,000
Recommended Circuit Breaker	40 A	40 A	50 A	50 A
Operating Current	26 A	26 A	29 A	29 A
Minimum Water Flow Rate	25 GPM	25 GPM	25 GPM	25 GPM
Maximum Water Flow Rate	80 GPM	80 GPM	80 GPM	80 GPM
Recommended Water Flow Rate	45-55 GPM	45-55 GPM	45-60 GPM	45-60 GPM
Input Voltage	208-230 VAC	208-230 VAC	208-230 VAC	208-230 VAC
Refrigerant	R410A	R410A	R410A	R410A
Compressor Type	Scroll	Scroll	Scroll	Scroll
Heat Exchanger	Titanium	Titanium	Titanium	Titanium
Temperature Control	Digital	Digital	Digital	Digital
Remote Compatibility	2 & 3 Wire			
Warranty (Continental US ) Parts Labor Compressor Heat Exchanger	2-Year limited 1-Year limited 5-Year limited Lifetime limited			
Warranty (Florida) Parts Labor Compressor Heat Exchanger	7-Year limited 2-Year limited 5-Year limited Lifetime limited			



PRO1400AHN



**Dual Climate Controls** 

Digital interface allows for two separate temperature settings (pool/spa)

## **Performance Testing Results\***

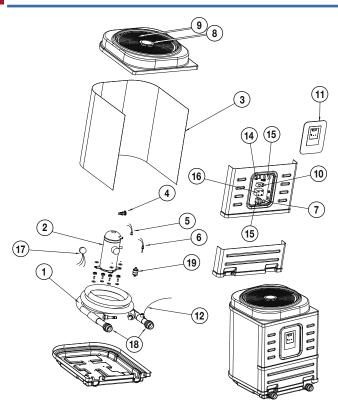
Model #	COP1	Output <sup>1</sup> (BTUs)	COP <sup>2</sup>	Output <sup>2</sup> (BTUs)	COP <sup>3</sup>	Output <sup>3</sup> (BTUs)
PR01100AHN	5.5	110,000	5.3	104,000	4	74,000
PR01100ARN	5.5	110,000	5.3	104,000	4	74,000
PR01400AHN	5.8	127,000	5.3	118,000	4	79,000
PR01400ARN	5.8	127,000	5.2	118,000	4	79,000

\*BTU and COP ratings in accordance with AHRI 1160 Performance Test Standard

<sup>1</sup> Test Conditions: 80° F ambient air, 80° F water, 80% Relative Humidity <sup>2</sup> Test Conditions: 80° F ambient air, 80° F water, 63% Relative Humidity

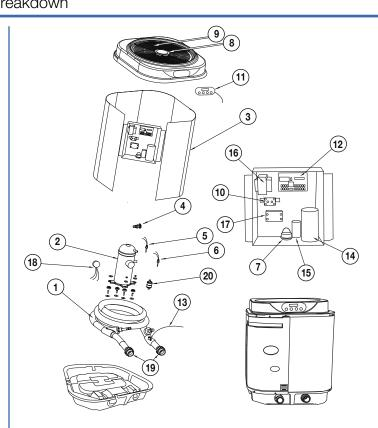
<sup>3</sup> Test Conditions: 50° F ambient air, 80° F water, 63% Relative Humidity





# TRADITIONAL SERIES SERVICE PARTS BREAKDOWN

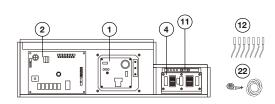
Ref #	Part Number	Description	Quantity
1	GRPEHE25	Heat exchanger	1
1a	GRPEHE30	Heat exchanger	1
2	GRP11CMP410130	Compressor	1
2a	GRP13CMP410130	Compressor	1
3	Call Tech Support	Evaporator coil	1
4	GRP11TXV410	Thermal expansion valve	1
4a	GRP13TXV410	Thermal expansion valve	1
5	GRPHPS410B	High pressure switch	1
6	GRPLPS410B	Low pressure switch	1
7	GRPWPS	Water pressure switch	1
8	GRP681113FM	Fan motor	1
9	GRP681113FB	Fan blade (110,000 BTU)	1
9a	GRPQFB	Fan blade (127,000 BTU)	1
10	GRPFR	Fan relay	1
11	30255-T01	LED board	1
11a	GRPAHNOVLA	Overlay	1
11b	GRPAHCONBRDIN	Internal Board	1
11c	CAT5-1FT	1 Foot CAT Cable	1
12	GRP10KDI	5K Thermistors (water in & defrost sensor)	2
13	GRP80CAP	Compressor capacitor	1
14	GRP7.5CAP	Fan capacitor	1
15	16021-HT1	Transformer	1
16	GRPCONT	Contactor	1
17	GRPCOPECMPPLG	Compressor power cord	1
18	GRPUNION	Water in & out unions	2
19	GRP1113FD	Filter drier	1

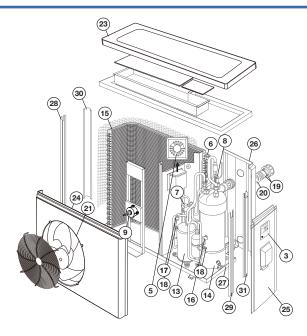


# **AHN SERIES SERVICE PARTS BREAKDOWN**

Ref #	Part Number	Description	Quantity
1	GRPAHHE30	Heat exchanger	1
1a	GRPAHHE25	Heat exchanger	1
1b	GRP8AHHE	Heat exchanger	1
2	GRP13CMP410130	Compressor	1
2a	GRP11CMP410130	Compressor	1
3	Call Tech Support	Evaporator coil	1
4	GRP13TXV410	Thermal expansion valve	1
4a	GRP11TXV410	Thermal expansion valve	1
5	GRPHPS410B	High pressure switch	1
6	GRPLPS410B	Low pressure switch	1
7	GRPWPS	Water pressure switch	1
8	GRP681113FM	Fan motor	1
9	GRP681113FB	Fan blade	1
9a	GRPQFB	Fan blade	1
10	GRPFR	Fan relay	1
11	GRPBLANKEXTCONT- BRDASBLY	Touch button external control board	1
12	GRPAHCONBRDIN	Internal control board	1
13	GRP10KDI	10K Thermistors (water in & defrost sensor)	2
14	GRP80CAP	Compressor capacitor	1
15	GRP7.5CAP	Fan capacitor	1
16	16021-HT1	Transformer	1
17	GRPCONT	Contactor	1
18	GRPCOPECMPPLG	Compressor power cord	1
19	GRPUNION	Water in & out unions	2
20	GRP1113FD	Filter drier	1







# **EC0550 SERIES SERVICE PARTS BREAKDOWN**

Ref #	Part Number	Description	Quantity
1	GRPINVBRDEC0550	Inverter board	1
2	GRPPCBOARDEC0550	PC board (heat)	1
3	GRPCONTREC0550	Touch controller	1
4	GRPPFPEC0550	Power filter plate	1
5	Call for availability	Reactor	1
6	GRPTXVEC0550	Electronic expansion valve	1
7	GRPRESVALVEC0550	4-way valve	1
8	GRPWFSEC0550	Water flow switch	1
9	GRPFMEC0550	Fan motor	1
11	GRPFUSEEC0550	Fuse	1
12	GRPTSEC0550	Full set of sensors	1
13	GRPCOMPEC0550	Compressor	1
14	GRPHEEC0550	Titanium heat exchanger (heat)	1
15	GRPECEC0550	Evaporator	1
16	GRPHPSEC0550	High pressure protection switch	1
17	GRPLPSEC0550	Low pressure protection switch	1
18	GRPSRVALVECO	High & low pressure valve	1
19	GRPUNIONEC0550	Water union	1
20	Call for availability	Water union gasket	1
21	GRPFBEC0550	Fan	1
22	GRPDRAINKITEC0550	Drainage kit	1
23	Call for availability	Top cover	1
24	Call for availability	Front panel	1
25	Call for availability	Right up panel	1
26	Call for availability	Back panel	1
27	Call for availability	Bottom board	1
28	Call for availability	Front left pole	1
29	Call for availability	Front right pole	1
30	Call for availability	Back left pole	1
31	Call for availability	Back right pole	1

# **EC0900 SERIES SERVICE PARTS BREAKDOWN**

Ref#	Part Number	Description	Quantity
1	GRPINVBRDEC0900	Inverter board	1
2	GRPPFPEC0900	PC board (heat)	1
3	GRPINVBRDEC0900	Touch controller	1
4	GRPPFPECO900	Power filter plate	1
5	Call for availability	Reactor	1
6	GRPRESVALVECO900	Electronic expansion valve	1
7	GRPRESVALVECO900	4-way valve	1
8	Call for availability	Water flow switch	1
9	Call for availability	Fan motor	1
11	Call for availability	Fuse	1
12	Call for availability	Full set of sensors	1
13	GRPCOMPECO900	Compressor	1
14	GRPHEECO900	Titanium heat exchanger (heat)	1
15	Call for availability	Evaporator	1
16	Call for availability	High pressure protection switch	1
17	Call for availability	Low pressure protection switch	1
18	Call for availability	High & low pressure valve	1
19	Call for availability	Water union	1
20	Call for availability	Water union gasket	1
21	Call for availability	Fan	1
22	Call for availability	Drainage kit	1
23	Call for availability	Top cover	1
24	Call for availability	Front panel	1
25	Call for availability	Right up panel	1
26	Call for availability	Back panel	1
27	Call for availability	Bottom board	1
28	Call for availability	Front left pole	1
29	Call for availability	Front right pole	1
30	Call for availability	Back left pole	1
31	Call for availability	Back right pole	1

# Spa Air Blower Equipment

Enhance the spa experience with our ultra-quiet spa air blowers. These low-noise solutions use advanced technology to create a relaxing spa atmosphere.



# **Powerful** Airflow

Designed with a high-performance, thermally protected motor (up to 2 HP), the Silent Twister Series is engineered to maximize airflow in cubic feet per minute. This allows for optimal bubbling while still maintaining efficiency.

# Quiet Design -

An insulated capsule helps the Silent Twister Series mitigate operating noise, even at peak capacity, while delivering superior performance. For homeowners, this translates to a virtually silent spa experience with refreshing and powerful airflow.





# Rugged Construction -

The reinforced thermoplastic shell of all Intermatic spa air blowers helps extend each unit's service life and stand up to outdoor conditions. An included heavy-duty mounting bracket allows for secure placement in multiple applications.

# Optional Switch —

An optional switch makes it easy for pool and spa owners to turn the spa air blower ON and OFF manually.







PR01502403

# **Spa Air Blowers**

# SILENT TWISTER SERIES

Enhance the spa experience with our ultra-quiet spa air blowers. These low-noise solutions use advanced technology to maximize bubbling and create a relaxing spa atmosphere.

# **Applications**

• Spa air blowers

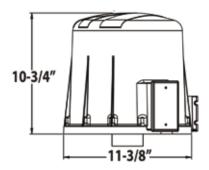
### **Features**

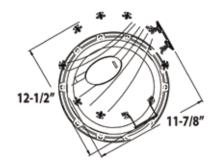
- Superior performance with a fraction of the noise (low dBA)
- Durable spring check valve included
- · Heavy-duty thermally protected motor
- · Heavy-duty mounting bracket
- Rugged reinforced thermoplastic construction for long life
- Quick and simple installation
- Durable 1-1/2" 2" check valve included
- Engineered to maximize airflow in cubic feet per minute
- Meets and exceeds UL safety standards
- Insulated design for low noise

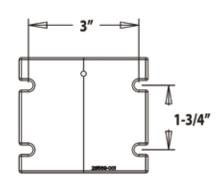


Model #	HP	Voltage	Phase	Airflow CFM	Operating Current	Warranty			
With Switch									
PR0100120SW	1 HP	120 V	Single	114 CFM	11.2 A	1-Year limited			
PR01002403SW	1 HP	240 V		116 CFM	6 A	1-Year limited			
PR0150120SW	1 1/2 HP	120 V		118 CFM	11.2 A	1-Year limited			
PR01502403SW	1 1/2 HP	240 V		122 CFM	6 A	1-Year limited			
PR0200120SW	2 HP	120 V		122 CFM	11.2 A	1-Year limited			
PR02002403SW	2 HP	240 V		122 CFM	6 A	1-Year limited			
Without Switch									
PR0100120	1 HP	120 V	Single	114 CFM	11.2 A	1-Year limited			
PR01002403	1 HP	240 V		116 CFM	6 A	1-Year limited			
PR0150120	1 1/2 HP	120 V		118 CFM	11.2 A	1-Year limited			
PR01502403	1 1/2 HP	240 V		122 CFM	6 A	1-Year limited			
PR0200120	2 HP	120 V		122 CFM	11.2 A	1-Year limited			
PR02002403	2 HP	240 V		122 CFM	6 A	1-Year limited			

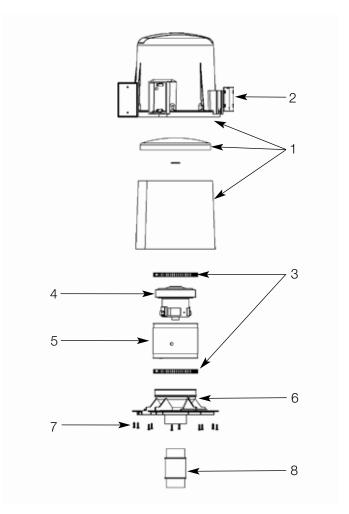
### PRODUCT DIMENSIONS











# SPA AIR BLOWER SERVICE PARTS BREAKDOWN

Referance #	Part #	Description	Qty
1	28554-001, 28558-001 & 28559-001	Blower Housing with Foam Inserts (Kit)	1
2	28569-001	Bracket	1
3	67111-001	Gear Clamp	2
4		Motor	1
	80001-002	1 HP, 120 V	
	80003-002	1 HP, 240 V	
	80001-003	1½ HP, 120 V	
	80002-002	1½ HP, 240 V	
	80001-003	2 HP, 120 V	
	80002-002	2 HP, 240 V	
5	15497-002	Sleeve	1
6	28555-001	Discharge Housing	1
7	67005-001	(10) 16 x 5/8" Plastic Screw	8
8	10116-001	Check Valve	1

# Pool Pump Equipment

Keep pool systems flowing with our DOE-compliant variable-speed pump, two-speed pumps, and booster cleaner pumps. These solutions offer best-in-class technology and quiet performance.



# **Ultra-Quiet** Performance

Keep water flowing without ruining the outdoor ambiance thanks to the ultra-quiet design of Intermatic pool pumps. This reduces nuisance issues and allows pool components to be placed adjacent to living areas and bedrooms, if necessary, without issue.

# **High-Efficiency** Motor –

All Intermatic pool pumps feature a Totally Enclosed Fan-Cooled (TEFC) motor, which allows for easier startup (self-priming) and enhanced energy efficiency. The enclosed design also promotes long-term performance, as motor components are protected from water, dust, and outdoor conditions.



# **Broad** Applications -

A variety of pump types and sizes makes it easy to select the pump that best fits your project's needs. Solutions can accommodate above-ground pools, soft-side pools, and inground pool (booster pump) applications.

# **Oversized** Strainer Basket

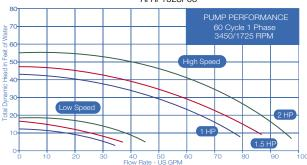
An oversized, clear strainer basket on select models makes it easy for pool owners to spot minor maintenance issues and confirm the pump is functioning properly.







APAP152SP63











# 2-Speed Pumps

# PURFLO PUMP SERIES

Intermatic PURFLO two-speed DOE-compliant pool pumps feature a rugged TEFC motor and deliver energy-efficient performance. Ideal for above-ground pool installations, this durable solution is easy to maintain and offers homeowner-friendly features, like an integrated ON/OFF switch and a large strainer basket with see-through lid. Meeting all the needs of today's energy-conscious pool owners, PURFLO is built to stand up to the most demanding installations and conditions. Meanwhile, the TEFC motor design prevents water, dust, and other contaminants from entering and affecting the motor's operation and longevity.

### **Applications**

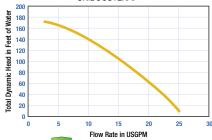
Above-ground pools

### **Features**

- Reduces electricity costs by approximately 50% by using half the amps on low-speed
- Totally Enclosed Fan-Cooled (TEFC) motor
- · Self-priming for faster, more-efficient start-ups
- Quad seal motor design with layers of protection built in to ensure long pump life
- Large strainer basket with see-through lid
- Integrated ON/OFF Switch
- DOE Compliant
- Ultra-quiet operation
- Includes 6 ft cord with standard plug or 3 ft cord with twistlock plug
- Includes drain valve for easy maintenance

Model #	Description	Input Voltage	HP	RPM (min-max)	GPM	Operating Current (Low-High)	Cord Length	Warranty
APAP152SP63	1.5 HP 2-Speed Pool Pump, On/Off Switch, 6 ft Cord, Standard Plug	115 VAC	1 1/2	1725 - 3450	90	3.5 - 8.5	6' Cord with Standard Plug	1-Year limited
APAP152SP3T	1.5 HP 2-Speed Pool Pump, On/Off Switch, 3 ft Cord, Twistlock Plug	115 VAC	1 1/2	1725 - 3450	90	3.5 - 8.5	3' Cord with Twistlock Plug	1-Year limited
APAP202SP63	2 HP 2-Speed Pool Pump, On/Off Switch, 6 ft Cord, Standard Plug	115 VAC	2	1725 - 3450	100	3.5 - 10.5	6' Cord with Standard Plug	1-Year limited
APAP202SP3T	2 HP 2-Speed Pool Pump, On/Off Switch, 3 ft Cord, Twistlock Plug	115 VAC	2	1725 - 3450	100	3.5 - 10.5	3' Cord with Twistlock Plug	1-Year limited





# **Booster Pump**

**UNI-BOOST SERIES** 

Keep your pressure side cleaner moving all season long with the 1.5 HP UNI-BOOST® Booster Pump by Intermatic. The DOE and Energy Star 3.0-compliant cleaner pump offers best-in-class technology and unparalleled guiet performance. In addition to its quiet design, the UNI-BOOST® Booster Pump with included hose kit delivers an extended motor life, which helps pool owners save money over the long run.

## **Applications**

Booster pumps for pressure side cleaners ● Inground pool booster pumps

- 5-Stage impeller generates optimal water pressure while reducing costs
- Totally Enclosed Fan-Cooled (TEFC) motor
- Robust 1.5 HP motor delivers powerful cleaning performance
- Includes 6' hose kit with 1" and 3/4" universal fittings-promotes better flow
- Includes large easy-access electrical compartment for easy 120 V or 240 V wiring
- DOE Compliant
- Energy Star V3.0 compliant









Model #	Description	Input Voltage	HP	RPM (max)	GPM	Operating Current (Low-High)	Warranty		
UNIB00STERAP	1.5 HP Booster Pump Multi-stage impeller technology, 230/115 VAC, 60 Hz	120/240 VAC	1 1/2	3450	25	3.5 - 5.8 (230 V) 11.6 (120 V)	1-Year limited		



#### **Variable Speed Pool Pump**

#### **APEX SERIES**

The Intermatic APEXVS165 is a premium efficiency variable-speed motor that provides tremendous program flexibility in terms of motor speed and time settings. The variable-speed pump is intended to enable running at the lowest speeds needed to maintain a sanitary environment, which in turn minimizes energy consumption.

#### **Applications**

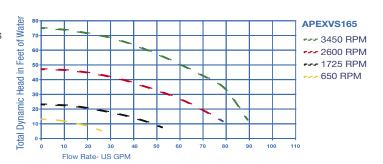
Above-ground Pool and Spa, Water features, Laminars

#### **Features**

- Premium-Efficiency Variable-Speed Motor. Speeds ranging between 600 and 3450 RPM
- Totally Enclosed Fan-Cooled (TEFC) motor
- Self-Priming for faster, easier start-up
- User-friendly design allows for quick servicing and maintenance remove the wet end of the pump from the dry end without tools
- Integrated electronics interface controls the speed settings as well as the run durations with battery backup to store time setting
- Over-sized strainer basket with with see-through lid
- Integrated Freeze protection
- Drain valve for easy maintenance
- Comes with universally compatible NPT union fittings for easy retrofits and installations
- DOE Compliant
- Adjust motor speed in 25 RPM increments
- Digital inputs for compatibility with pool automation systems
- Chemical-resistant Viton™ seal provides exceptional durability for long a pump life



APEXVS165

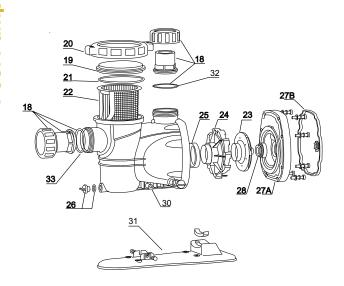






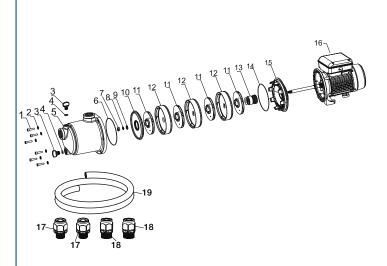
Model #	Description	Input Voltage	НР	RPM (min-max)	GPM	Operating Current (High)	Warranty
APEXVS165	1.65 HP Variable Speed Pool Pump, 208/230 VAC	208/230 VAC	1.65	600 - 3450	100	10 (230 V) 10.5 (208 V)	3-Year limited







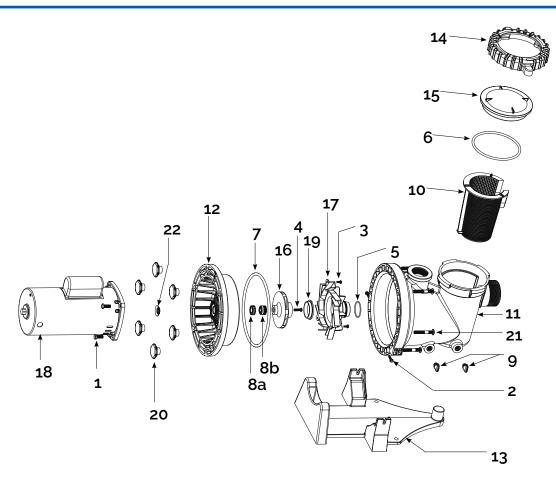
Part #	Description	Qty
63061-01	Union Adapter Kit to 1-1/2" F NPT with a serial	2
	number before 19050	
63061-2020	Union Adapter Kit to 1-1/2" F NPT with a serial	2
	number of 19050 and after.	
63057-01	Clear Basket Cover	1
63056-01	Basket Locking Ring	1
63059-01	Filter Basket Lid O-Ring	1
63058-01	Filter Basket	1
63008-01	Impeller (0.75 HP & 1.0 HP)	1
63008-02	Impeller (1.5 HP & 2 HP)	1
63007-01	Diffuser (0.75 HP & 1.0 HP)	1
63007-02	Diffuser (1.5 HP & 2 HP)	1
63006-01	Diffuser Seal	1
63001-01	Drain Plug	1
63002-01	Drain Plug with O-Ring Only	1
63003-01	Seal Plate	1
63010-01	Seal Plate O-Ring	1
63009-01	Shaft Seal	1
63040-01	Motor Capacitor (0.75 HP & 1.0 HP) 30 uf	1
63041-01	Motor Capacitor (1.5 HP & 2 HP) 35 uf	1
63042-01	Motor Capacitor (1.5HP & 2 HP 2 - Speed pumps)	1
65034-01	Pump Main Wet-End Housing Only	1
63000-01	Pump Base	1
63063-01	Union Adapter Kit O-Ring only for pumps with a serial	1
	number before 19050	
63063-2020	Union Adapter Kit O-Ring only for pumps with a serial	1
	number of 19050 and after	
	63061-01 63061-2020 63057-01 63056-01 63056-01 63058-01 63008-01 63008-02 63007-01 63007-02 63006-01 63001-01 63002-01 63009-01 63009-01 63040-01 63042-01 65034-01 63000-01 63000-01	63061-01         Union Adapter Kit to 1-1/2" F NPT with a serial number before 19050           63061-2020         Union Adapter Kit to 1-1/2" F NPT with a serial number of 19050 and after.           63057-01         Clear Basket Cover           63056-01         Basket Locking Ring           63059-01         Filter Basket Lid O-Ring           63058-01         Filter Basket           63008-01         Impeller (0.75 HP & 1.0 HP)           63008-02         Impeller (0.75 HP & 2 HP)           63007-01         Diffuser (0.75 HP & 1.0 HP)           63007-02         Diffuser (1.5 HP & 2 HP)           63006-01         Diffuser Seal           63001-01         Drain Plug           63002-01         Drain Plug with 0-Ring Only           63003-01         Seal Plate           63010-01         Seal Plate 0-Ring           63009-01         Shaft Seal           63040-01         Motor Capacitor (0.75 HP & 1.0 HP) 30 uf           63041-01         Motor Capacitor (1.5 HP & 2 HP) 2 - Speed pumps)           65034-01         Pump Main Wet-End Housing Only           63000-01         Pump Base           63063-0200         Union Adapter Kit O-Ring only for pumps with a serial number before 19050           63063-2020         Union Adapter Kit O-Ring only for pumps with a serial



#### **UNIBOOSTERAP SERIES PARTS BREAKDOWN**

Ref #	Part #	Description				
1	Call for Availability	Hexagon Socket Head Cap Screw				
2	Call for Availability	Washer				
3	Call for Availability	Plug				
4	14421	Drain Plug O-Ring				
5	55001-001	Pump Casing				
6	Call for Availability	0-Ring				
7	Call for Availability	Hexagon Nut				
8	Call for Availability	Spring Washer				
9	Call for Availability	Washer				
10	Call for Availability	Guide Vane Cover				
11	55002-001	Impeller				
12	Call for Availability	Middle Section				
13	55003-001	Mechanical Seal				
14	Call for Availability	0-Ring				
15	Call for Availability	Pump Cover				
16	55004-001	Motor				
Replacemen	t Parts					
17	55005-001	3/4" M NPT Quick Connect Hose				
18	55006-001	1" M NPT Quick Connect Hose				
19	55007-001	Reinforced 6' Hose				
	55008-001	Quick Connect Installation Kit				
	55010-001	Motor Capacitor (50 ± 5%)				





#### APEX SERIES PARTS BREAKDOWN

APEX SE	KIES PAKTS BREAKDOWN	PEX SERIES PARTS BREAKDUWN						
Ref #	Part #	Description	Qty					
1	4383	Machine Screw 3/8-16 x 100 UNC 2A	4					
2	4951	Base Screw	2					
3	08831	Machine Screw 10 - 32 x 1/2 UNC 2A	3					
4	14052	Machine Screw 1/4 - 20 x 1 UNC 2A Left Handed	1					
5	19014-001	Diffuser 0-Ring	1					
6	19084-001	Strainer Basket O-Ring	1					
7	19087-002	Housing O-Ring	1					
8	21212-AOPI	Seal Stationary & Bellow Assembly	1					
9	14421	Drain Plug	2					
10	28570-001	Filter Basket	1					
11	28571-002	Pump Housing	1					
12	28572-001	Seal Plate	1					
13	28573-001	Pool Pump Base	1					
14	29595-001	Locking Ring	1					
15	29596-001	Clear Basket Cover	1					
16	29859-001	1- 1/2 HP Impeller (59927-XXXX)	1					
17	29863-001	Diffuser 7 Vane (59927-XXXX)	1					
18	32199-001	Replacement Motor for APEX Series 165 HP Variable Speed Pool Pump	1					
19	46066-001	Floater Wear Ring	1					
20	67121-001	Knob	6					
21	67122-001	Rib Neck Bolts	6					
22	Included with Motor	Slinger						
Replace	ment Parts							
6 & 7	69013-001	Seal Kit	1					
7, 8 & 12	2 69027-001	Seal Plate Kit						

# Cover Pump Equipment

Quickly and efficiently remove excess water from any pool cover with our submersible pool cover pumps. These solutions connect to a standard garden hose and are simple for homeowners to operate.



## **High-Flow** Output

Select models can pump up to 3,000 GPH, making these solutions an ideal choice for above-ground, inground, and general water removal applications.

## Stable Design

WATERSPIDER® Series solutions include a unique multi-legged design that promotes stability and performance. All models provide a 25 ft cord and top handle for ease of use and mobility.





## **Universal** Connections –

All Intermatic pool cover pumps use a standard 3/4" garden hose connection. This makes it easy for homeowners and professionals to attach the pump in any residential setting.


## Surface-Level Drainage-

Use Intermatic cover pumps to prep for pool season and prevent accumulated water from damaging covers in the off-season. Select models are capable of draining water down to the surface.



# Contents

WATERSPIDER® Series	42
G Series	43



**Additional Solutions and Resources** 

Ready to get started? Scan the QR code to the right to view additional product information and resources on **Intermatic.com**.





#### **400 GPH Cover Pumps**

#### WATERSPIDER® SERIES

Blending performance and stability, our submersible WATERSPIDER Series Pool Cover Pumps remove water down the surface using a unique multi-legged design. Suited for both above-ground and inground pool covers, these solutions pump an impressive 400 gallons per hour, allowing for quick removal of accumulated water in a wide range of applications. All WATERSPIDER Series solutions include an easy-to-clean mesh intake screen for added convenience and connect using a standard garden hose.

#### **Applications**

Above-ground, inground pool and spa, and general water removal

#### Features

- Unique "spider legs" base design promotes pump stability
- Includes reusable mesh intake screen to limit blockages
- Optimal auto-switch mode for automatic operation (APSPIDER400A)
- Removes water down to surface
- Easily attaches to a standard ¾" garden hose connection



Model #	Volts	Amp	Gallons Per Hour (GPH)	HP	Auto Turn On Design	Submersible	Auto On and Off	Auto Tun On Level	Drain Down Level	Check Valve	NPD Discharge	Leaf Screen	Cord Length	Warranty
APSPIDER400	120 VAC, 60 Hz	0.4	400	2/5	-	Yes	No	-	Surface	No	3/4"	Yes	25 ft	1-Year limited
APSPIDER400A	120 VAC, 60 Hz	0.4	400	2/5	Mechanical float switch	Yes	Yes	1/16"	Surface	No	3/4"	Yes	25 ft	1-Year limited



#### **High Flow Cover Pumps**

**G SERIES** 

G Series automatic pool cover pumps automatically remove accumulated water from the top of pool covers and most areas that accumulate standing water and discharge it from a hose fitting. This prevents water from becoming too heavy and straining/damaging the pool cover. All G Series solutions are constructed of durable thermoplastic for years of trouble-free service and can be used with above-ground or inground pool covers. APC4000A and APC2000 models pump an impressive 3,000 and 1,750 gallons per hour, respectively, and easily attach to a standard garden hose.

#### **Applications**

• Above-ground, inground pool and spa, and general water removal

#### Features

- Submersible cover pumps easily attach to a standard 3/4" garden hose connection
- Top side carrying handle allows for easy placement
- Includes 1-1/4" adapter
- A removable leaf disk and stable base with rollers makes it easy for users to move the pump around the pool cover using a rope (APC4000A)
- Automatic switch design with no moving parts for effortless activation with (APC4000A)
- Small base fits into 8" sump pump traps (APC2000)
- Vertical discharge with multiple connections for easy setup at job sites (APC2000)





APC4000A

APC2000



Model #	Volts	Amps	Gallons Per Hour (GPH)	HP	Auto Turn On Design	Submersible	Auto On and Off	Auto Turn On Level	Drain Down Level	Check Valve	NPD Discharge	Leaf Screen	Cord Length	Warranty
APC2000	120 VAC, 60 Hz	2.2	1750	1/6	-	Yes	No	-	1/4"	No	3/4"	Yes	25 ft	1-Year limited
APC4000A	120 VAC, 60 Hz	3	3000	1/4	Probes	Yes	Yes	2"	1/2"	Yes	3/4"	Yes	25 ft	2-Year limited



# PREPARE FOR COLDER WEATHER

Scan the QR code below and prepare for winter with our end-of-season pool and spa checklist.





# Coming Soon

Stay tuned for a wave of new and exciting solutions from Intermatic. We're adding to our growing portfolio of pool and spa solutions and essential equipment with innovative new products that streamline maintenance and bring convenience to homeowners with smart technology.



## **Optimizer** Automation -

Tailor pool equipment and lighting schedules to promote efficiency and convenience via the Optimizer app, available for iOS and Android devices.

## Salt Chlorine Generator -

Intermatic salt chlorinators are designed to sanitize pools by automatically producing chlorine from a mild salt solution.





## Long-Range Switch with Remote Fob -

Skip the walk outside with our forthcoming long-range switch. The simple solution will allow homeowners to turn outdoor landscape and pool lighting on and off with the press of a button. Its extended range, versatile load control options, and rugged design make it a must-see for next pool season.

## **Looking** Forward -

Our team is constantly seeking out feedback and working to develop solutions that elevate the pool and spa experience. We're striving to create easy-to-use smart solutions that benefit both homeowners and pool professionals alike.



# **Contents** Optimizer Automation Systems......46 Chemical Maintenance......47 **Additional Solutions and Resources** Ready to get started? Scan the QR code to the right to view additional product information and resources on **Intermatic.com**.







# **Automation Systems For Pool & Spa** INTERMATIC OPTIMIZER

Intermatic Optimizer systems offer a powerful IoT based pool & spa control solution which allows any time, any place access. Control multiple pools and spas and easily switch between them with advanced iOS and Android interfaces. Optimizer is compatible with leading variable speed pumps as well as color LED pool and spa lights.

#### **Applications**

- · Pool-only and pool/spa combinations
- · Variable speed pumps
- · Color LED pool-spa lighting
- Color LED water features
- Solar systems compatible

#### **Features**

- Control pool and spa systems from anywhere via the Optimizer app
- System monitors and tracks energy usage
- Compatible with popular variable speed pumps and color LED pool/spa lights
- Create powerful themes that are enabled with one click

## Intermatic will be offering a wide range of Optimizer control systems.

The Load Center is ideal for new construction while the Power Center is perfect for retrofit installations.

## **Load Center**



- c (UL) us
- Dimensions: 26" L x 17" W x 5" D
- 125 AMP breaker base
- Supports 4 or 8 AUX outputs (3 HP relays)
- Enclosure is 3R rainproof certified
- · cULus certified for US and Canada

## **Power Center**





- Dimensions: 15" L x 17" W x 5" D
- Supports 4 or 8 AUX outputs (3 HP relays)
- Enclosure is 3R rainproof certified
- cULus certified for US and Canada



## **Chemical Maintenance For Pool & Spa**

SALT CHLORINE GENERATOR

Intermatic salt chlorinators are designed to sanitize pools by automatically producing chlorine from a mild salt solution.

#### **Applications**

· Inground pools and spas

#### **Features**

- Ability to operate at lower flow rates (20 GPM)
- Intermatic 25 Salt Chlorinator produces up to 1.15 lbs. per day of free chlorine (pool volume 25,000 gallons)
- Intermatic 40 Salt Chlorinator produces up to 1.65 lbs. per day of free chlorine (pool volume 40,000 gallons)
- Adjust sanitizing level in five-percent increments from 0-100%
- Real-time chlorine output display for fast and easy monitoring
- Choose from two model sizes based on pool capacity in gallons
- Indoor/Outdoor, cell can be installed vertically or horizontally
- 115/230 V 50/60 Hz Power Center



## Wireless Controls For Pool & Spa

LONG-RANGE WIRELESS SWITCH WITH REMOTE FOB

The Long-Range Wireless Switch is intended for use in Intermatic Pool & Spa Panels and Intermatic Weatherproof Covers. The internal components have been treated with a special coating to resist oxidation in outdoor environments, but it must be installed in an appropriately rated weatherproof enclosure to ensure performance and safety outdoors.

#### **Applications**

· Lights ON/OFF, pool lights and landscape lighting

#### **Features**

- Ruggedized for enhanced reliability in NEMA 3R outdoor enclosures
- LoRa wireless technology provides ~400 ft. range through metal panel
- Works with battery-powered fob remote





# Pool & Spa Solutions

Control and protect valuable pool equipment and landscape lighting with our affordable, time-saving pool and spa solutions. From timer controls and enclosures to safety transformers and surge protective devices, our products provide lasting value to pool owners while simplifying installation and setup.



## Landscape Design

Elevate backyard décor with a selection of Intermatic timer controls. These solutions can be used to control ON/OFF schedules of garden and patio lights, as well as schedules for water features and outdoor decorations.

## **Underwater** Lighting

Expand the functionality of underwater luminaires by installing our safe, reliable transformer solutions. Hybrid solutions like our COMBOCONNECT® Junction Box Transformer reduce clutter on the pool pad while maximizing performance.





## Valve Control -

Manage water flow for pool and spa equipment, fountains, pumps, and more with our easy-to-operate valve actuators. Solutions like the PE24GVA simplify cam adjustment and can be used in various water applications.

## **Power Management** and Protection

Lay a solid foundation with our versatile control panels and robust surge protection solutions. Designed to streamline installation, our load centers offer a variety of options and can be paired with SPDs to provide a lasting defense against harmful power quality issues.



	Contents			
	Contents	Romannon		
S. P. T.	Mechanical Controls	Valve Actuators Freeze Protection Controls Air Switches Panel Mount Timers Specialty Controls Electronic Panel Mount Portable Timers & Enc. Accessories	rols72 73 74 75 76 Timers77 losures78	
			The same of the sa	
				6
Torrange of the state of the st	Additional Solutions and	Rosauroos		
	Additional Solutions and	nesources		
	Ready to get started? Scan the QR code to additional product information and resources			
	· Andrews	//3		

40.00



T104M

## 24-Hour Mechanical Time Switch Only

T100 SERIES

Heavy-duty mechanical time switches control a single load. Highest HP ratings in the industry for loads up to 40 amps, providing direct 24-hour control of most loads.

#### **Applications**

• Timing/scheduling ON/OFF • Pump control

#### **Features**

- Highest motor load ratings in the industry
- Minimum ON/OFF times of 1 hour
- Up to 12 ON/OFF operations per day
- One ON and one OFF tripper included
- Can be installed in most Intermatic enclosures
- Available with pool heater protection
- Teeter-type terminals for multiple load connections
- Can be installed in most Intermatic enclosures

Model #	Switch Type	Input Voltage	Electronic Ballast	Inductive	Restive (Heater)	Tungsten (Incandescent)	Pilot Duty	
Without Poo	Without Pool Heater Protection							
T101M	SPST	120.000 60.11-	16 A, 120 VAC	40 A, 120-240 VAC, 60 Hz	40 A, 120-240 VAC, 60 Hz	40 A, 120-240 VAC, 60 Hz	1000 VA, 120-240 VAC, 60 Hz	
T103M	DPST	120 VAC, 60 Hz	16 A, 120-277 VAC	40 A, 120-240 VAC, 60 Hz	40 A, 120-240 VAC, 60 Hz	40 A, 120-240 VAC, 60 Hz	1000 VA, 120-240 VAC, 60 Hz	
T104M	DPST	208-277 VAC, 60 Hz	16 A, 120-277 VAC	40 A, 120-277 VAC, 60 Hz	40 A, 120-480 VAC, 60 Hz	40 A, 120-277 VAC, 60 Hz	1000 VA, 120-277 VAC, 60 Hz	
T106M	1 NO/1 NC, SPDT	200-277 VAC, 00 HZ	16 A, 208-277 VAC	40 A, 120-240 VAC, 60 Hz	40 A, 120-240 VAC, 60 Hz	40 A, 120-240 VAC, 60 Hz	1000 VA, 120-240 VAC, 60 Hz	
With Pool He	With Pool Heater Protection							
T104M201	DPST	208-277 VAC, 60 Hz	16 A, 120-277 VAC	40 A, 120-277 VAC, 60 Hz	40 A, 120-480 VAC, 60 Hz	40 A, 120-277 VAC, 60 Hz	1000 VA, 120-277 VAC, 60 Hz	

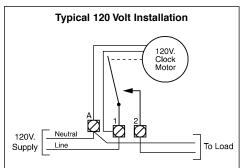


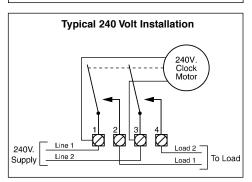




Ratings	
Motor	2 HP, 24 FLA @ 120 VAC, 60 Hz, 5 HP, 28 FLA @ 240 VAC, 60 Hz
Heater Control Circuit	10 A, 250 VAC MAX, 60 Hz
Resistive	See Model Chart
Inductive	See Model Chart
Electronic Ballast	See Model Chart
Tungsten	See Model Chart
Pilot Duty	See Model Chart
Max Power Consumption	3 W
Operating Temperature	-40°F - 130°F (-40°C - 54°C)
Warranty	1-Year limited

#### **WIRING DIAGRAMS**





NOTES: 1. Grounding connections are not shown but must be provided. Refer to the National Electrical Code for details. 2. Diagrams above are only two of the many variations this Panel can accommodate.

#### **ACCESSORIES**

For accessories and replacement parts please see page 79.



## 24-Hour Mechanical Time Switch in Enclosure

T100 SERIES

Heavy-duty mechanical time switches control a single load. Highest HP ratings in the industry for loads up to 40 amps, providing direct 24-hour control of most loads.

• Heater thermostat control • Motor control • Pump control

#### **Features**

- Highest motor load ratings in the industry
- Minimum ON/OFF times of 1 hour
- Up to 12 ON/OFF operations per day
- One ON and one OFF tripper included
- Available with pool heater protection
- Teeter-type terminals for multiple load connections





T104P3

T104R3

Model #	Switch Type	Input Voltage	Electronic Ballast	Inductive	Restive (Heater)	Tungsten (Incandescent)	Pilot Duty	Enclosure
Without Po	ol Heater Pro	tection						
T101P3	SPST	120 VAC, 60 Hz	16 A, 120 VAC	40 A, 120-240 VAC, 60 Hz	40 A, 120-240 VAC, 60 Hz	40 A, 120-240 VAC, 60 Hz	1000 VA, 120-240 VAC, 60 Hz	
T104P3	DPST	208-277 VAC, 60 Hz	16 A, 120-277 VAC	40 A, 120-277 VAC, 60 Hz	40 A, 120-480 VAC, 60 Hz	40 A, 120-277 VAC, 60 Hz	1000 VA, 120-277 VAC, 60 Hz	Outdoor type 3R plastic
T106P3	1 NO/1 NC	208-277 VAC, 60 Hz	16 A, 208-277 VAC	40 A, 120-240 VAC, 60 Hz	40 A, 120-240 VAC, 60 Hz	40 A, 120-240 VAC, 60 Hz	1000 VA, 120-240 VAC, 60 Hz	
T101R3	SPST	120 VAC, 60 Hz	16 A, 120 VAC	40 A, 120-240 VAC, 60 Hz	40 A, 120-240 VAC, 60 Hz	40 A, 120-240 VAC, 60 Hz	1000 VA, 120-240 VAC, 60 Hz	Outdoor type
T104R3	DPST	208-277 VAC, 60 Hz	16 A, 120-277 VAC	40 A, 120-277 VAC, 60 Hz	40 A, 120-480 VAC, 60 Hz	40 A, 120-277 VAC, 60 Hz	1000 VA, 120-277 VAC, 60 Hz	3R metal
With Pool H	leater Protect	ion						
T101P201	SPST	120 VAC, 60 Hz	16 A, 120 VAC	40 A, 120-480 VAC, 60 Hz	40 A, 120-480 VAC, 60 Hz	40 A, 120-480 VAC, 60 Hz	1000 VA, 120-480 VAC, 60 Hz	Outdoor type
T104P201	DPST	208-277 VAC, 60 Hz	16 A, 120-277 VAC	40 A, 120-277 VAC, 60 Hz	40 A, 120-480 VAC, 60 Hz	40 A, 120-277 VAC, 60 Hz	1000 VA, 120-277 VAC, 60 Hz	3R plastic
T101R201	SPST	120 VAC, 60 Hz	16 A, 120 VAC	40 A, 120-240 VAC, 60 Hz	40 A, 120-240 VAC, 60 Hz	40 A, 120-240 VAC, 60 Hz	1000 VA, 120-240 VAC, 60 Hz	Outdoor type
T104R201	DPST	208-277 VAC, 60 Hz	16 A, 120-277 VAC	40 A, 120-277 VAC, 60 Hz	40 A, 120-480 VAC, 60 Hz	40 A, 120-277 VAC, 60 Hz	1000 VA, 120-277 VAC, 60 Hz	3R metal

Note: The heater protection switch (fireman switch) is closed when the time switch contacts are open to allow remote operation of the heater. A flow or pressure switch therefore must always be part of the heater control circuit.







c us	
Ratings	
Motor	2 HP, 24 FLA @ 120 VAC, 60 Hz, 5 HP, 28 FLA @ 240 VAC, 60 Hz
Heater Control Circuit	10 A, 250 VAC MAX, 60 Hz
Resistive	See Model Chart
Inductive Ballast	See Model Chart
Electronic Ballast	See Model Chart
Tungsten	See Model Chart
Pilot Duty	See Model Chart
Max Power Consumption	3 W
Operating Temperature	-40°F - 130°F (-40°C - 54°C)
Enclosure Dims (H x W x D) Plastic Outdoor Metal Indoor	10" x 6.5" x 4" (254 mm x 165.1 mm x 101.6 mm) 10.125" x 6.5" x3.625" (257.2 mm x 165.1 mm x 92.1 mm)
Knockout Dimensions	
Bottom	(2) ½" and ¾"
Left	(1) combination ½" and ¾"
Right	(1) combination ½" and ¾"
Back	(1) combination ½" and ¾"
Warranty	1-Year limited

## ACCESSORIES

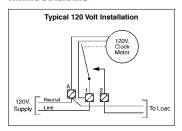
For accessories and replacement parts please see page 79.




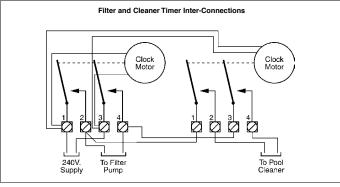




## WIRING DIAGRAMS







NOTES: 1. Grounding connections are not shown but must be provided. Refer to the National Electrical Code for details.
2. Diagrams above are only two of the many variations this Panel can accommodate.

#### **Control System with Type 3R Power Center**

T10000R SERIES

The T10000R Series Control Centers feature an all-weather enclosure and can contain control center only, one or two heavy duty timer mechanisms.

#### **Applications**

• Distribution/control panel • Motor control • Pump control

#### **Features**

- Available with one or two heavy-duty time switch mechanisms
- Accepts PF1000M, P1403ME, P1353ME, P4043ME, P4243ME, T100M OR RC2000M Series mechanisms
- Load center dead front has two knockouts for switches or GFCIs and one on the side
- Wiring devices may be installed in these load centers with the use of Standoffs, sold separately (21T156A and 21T166A)
- Control two-speed pumps with the T10604R
- Electrostatically applied light beige finish

Model #	Mechanism	Switch Type	Mechanism Supply Voltage
T10000R	Power Center Only	-	-
T10004R	(1) T104M	DPST	208-277 VAC, 60 Hz
T10006R	(1) T106M	1 NO/1 NC	208-277 VAC, 60 Hz
T10101R	(2) T101M	SPST	120/120 VAC, 60 Hz
T10404R	(2) T104M	DPST	208-277 VAC, 60 Hz
T10604R	T106M & T104M	SPDT/DPST	208-277 VAC, 60 Hz
T12404R*	T104M201 & T104M	DPST	208-277 VAC, 60 Hz

<sup>\*</sup> The heater protection switch (fireman switch) is closed when the time switch contacts are open to allow remote operation of the heater. A flow or pressure switch therefore must always be part of the heater control circuit.



Ratings	
Center Rating	92 Amp per leg, 168 Amp Max. 120-240 VAC or 120-208 VAC single phase - 60 Hz
Resistive	30 A, 120-240 VAC, 60 Hz
Inductive	30 A, 120-240 VAC, 60 Hz
Tungsten	30 A, 120-240 VAC, 60 Hz
Pilot Duty	1000 VA, 120-240 VAC, 60 Hz
Max Power Consumption	3 W
Motor	2 HP, 24 FLA @ 120 VAC, 60 Hz, 5 HP, 28 FLA @ 240 VAC, 60 Hz
Operating Temperature	-40°F - 130°F (-40°C - 54°C)
Enclosure Dimensions H x W x D	12.875" x 10.875" x 4.75" (327 mm x 276.2 mm x 120.7 mm)
Knockout Dimensions Bottom Left Right Back	(5) combination ½" - ¾" and (2) combination ¾" - 1" (1) combination ½" - ¾" (1) 1 ¾" x 2 ¾" for mounting switches or GFCl (1) combination ½" - ¾" and (1) ¾" - 1"
Warranty	1-Year limited

## ACCESSORIES -

For accessories and replacement parts please see page 79.



## 60 A Control System with Type 3R Load Center

T21000R SERIES

T20000R Series load center panels feature an all-weather enclosure and contain a 4-circuit breaker base, an equipment grounding bar and can contain load center only or a heavy-duty timer mechanisms. The circuit breaker base accepts interchangeable type breakers made by a number of different manufacturers.

#### **Applications**

• Distribution/control panel • Motor control • Pump control

#### **Features**

- Four breaker spaces
- Accepts PF1000M, P1403ME, P1353ME, P4043ME, P4243ME,T100M or RC2000M Series mechanisms
- Accepts many interchangeable type breakers made by a number of different manufacturers
- Load center dead front has two knockouts for switches or GFCIs and one on the side
- Wiring devices may be installed in these Load Centers with the use of Standoffs, sold separately

Model #	Mechanism	Switch Type	Mechanism Supply Voltage
T21000R	Load Center Only	-	-
T21001R	T101M	SPST	120 VAC, 60 Hz
T21004R	T104M	DPST	208-277 VAC, 60 Hz



Ratings	
Load Center Rating	60 A, 120/240 VAC or 120/208 VAC, Single Phase
Resistive	30 A, 120-240 VAC, 60 Hz
Inductive	30 A, 120-240 VAC, 60 Hz
Tungsten	30 A, 120-240 VAC, 60 Hz
Pilot Duty	1000 VA, 120-240 VAC, 60 Hz
Motor	2 HP, 24 FLA @ 120 VAC, 60 Hz, 5 HP, 28 FLA @ 240 VAC, 60 Hz
Operating Temperature	-40°F - 130°F (-40°C - 54°C)
Dimensions H x W x D	16.875" x 8.875" x 4.75" (428.6 mm x 225.4 mm x 120.7 mm)
Knockout Dimensions	
Bottom	(5) combination ½" - ¾" and (3) combination ¾" - 1"
Left	(1) combination ½" - ¾"
Right	(1) 1 ¾" x 2 ¾" for mounting switches or GFCI
Back	(1) combination ½" - ¾" and (1) ¾" - 1"
Warranty	1-Year limited

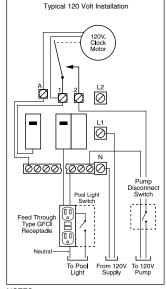
## ACCESSORIES

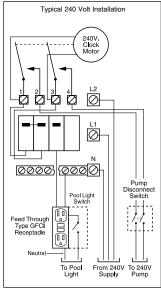
For accessories and replacement parts please see page 79.





#### **WIRING DIAGRAMS**





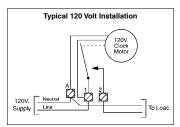
NOTES: 1. Grounding connections are not shown but must be provided. Refer to the National Electrical Code for details. 2. Diagrams above are only two of the many variations this Panel can accommodate.




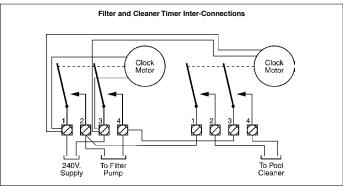




**WIRING DIAGRAMS** 







NOTES: 1. Grounding connections are not shown but must be provided. Refer to the National Electrical Code for details. 2. Diagrams above are only two of the many variations this Panel can accommodate.

## 100 A Control System with Type 3R Load Center

T30000R SERIES

The T30000R Series can be used as a load center only. It can also be paired with additional mechanisms or devices to create a complete control system.

#### **Applications**

• Distribution/control panel • Motor control • Pump control

#### Features

- Eight breaker spaces
- Reduces installation costs
- Eliminates the need for additional service panels
- Accepts PF1000M, P1403ME, P1353ME, P4043ME, P4243ME, T100M OR RC2000M Series mechanisms
- Control two-speed pumps with the T30604R
- Fully compatible with all electrical requirements for pool/spa installations
- Load center dead front has two knockouts and one on the side for switches or GFCIs
- Wiring devices may be installed in these load centers with the use of Standoffs, sold separately

Model #	Mechanism	Switch Type	Mechanism Supply Voltage
T30000R5	Load Center Only	-	-
T30004R	(1) T104M	DPST	240 VAC, 60 Hz
T30404R	(2) T104M	DPST/DPST	240/240 VAC, 60 Hz
T30401R	T104M & T101M	DPST/SPST	240/120 VAC, 60 Hz
T30604R	T106M & T104M	SPDT/DPST	240/240 VAC, 60 Hz
T32404R*	T104M201 & T104M	DPST/DPST	240/240 VAC, 60 Hz

<sup>\*</sup> The heater protection switch is closed when the time switch contacts are open to allow remote operation of heater. A flow or pressure switch must always be part of heater control circuit.



c us	
Ratings	
Load Center Rating	100 A, 120-240 VAC, Single Phase, 60 Hz
Resistive	40 A, 120-240 VAC, 60 Hz
Inductive	40 A, 120-240 VAC, 60 Hz
Tungsten	40 A, 120-240 VAC, 60 Hz
Pilot Duty	1000 VA, 120-240 VAC, 60 Hz
Motor	2 HP, 24 FLA @ 120 VAC, 60 Hz, 5 HP, 28 FLA @ 240 VAC, 60 Hz
Dimensions H x W x D	16.875" x 10.875" x 4.75" (428.6 mm x 276.2 mm x 120.7 mm)
Operating Temperature	-40°F - 130°F (-40°C - 54° C)
Knockouts Bottom Left Right Back	(3) ½" (4) combination ½" - ¾" and (2) combination ¾" - 1" (1) combination ¾" - 1" (1) 1 ¾" x 2 ¾" for mounting switches and GFCI (4) ½" and (3) combination ½" - ¾"
Warranty	1-Year limited

#### **ACCESSORIES**

For accessories and replacement parts please see page 79.



## 125 A Control System with Type 3R Load Center

T40000R SERIES

The T40000R Series can be used as a standalone load center. It can also be paired with additional mechanisms or devices to create a complete control system

#### **Applications**

Distribution/control panel

#### **Features**

- Eight breaker spaces
- Reduces installation costs
- All-in-one electrical load center eliminates the need for additional service panels
- Accepts any combination of PF1000M Series, P1403ME, P1353ME, P4043ME, P4243ME, T100M Series or RC2000M Series mechanisms
- Fully compatible with all electrical requirements for pool/spa installations
- Load center dead front has four knockouts for switches or GFCls (Note: T40000R4 has one knockout)
- Wiring devices may be installed in these Load Centers with the use of Standoffs, sold separately

Model #	Mechanism(s)	Switch Type	Mechanism Supply Voltage
T40004R	(1) T104M	DPST	240 VAC, 60 Hz
T40404R	(2) T104M	DPST	240 VAC, 60 Hz
T40000R4	Load Center with Compartment for Optional Wiring Devices	-	-



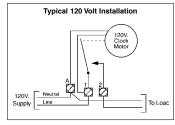
Ratings	
Load Center Rating	125 A MAX, 120-240 VAC, Single Phase, 60 Hz
Resistive	40 A, 120-240 VAC, 60 Hz
Inductive	40 A, 120-240 VAC, 60 Hz
Tungsten	40 A, 120-240 VAC, 60 Hz
Pilot Duty	1000 VA, 120-240 VAC, 60 Hz
Motor	2 HP, 24 FLA @ 120 VAC, 60 Hz, 5 HP, 28 FLA @ 240 VAC, 60 Hz
Operating Temperature	-40°F - 130°F (-40°C - 54°C)
Enclosure Dimensions H x W x D	20.875" x 12.875" x 4.75" (530.2 mm x 327 mm x 120.7 mm)
Knockout Dimensions Bottom Left Right Back	(5) ½" - ¾", (4) ½", (2) ¾" - 1", 1 ¼" (2) ½" - ¾" (1) 1 ¾" x 2 ¾" for mounting switches and GFCI (4) ½" - ¾", (2) 3/4" - 1"
Warranty	1-Year limited

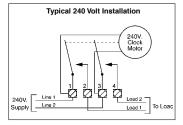
#### **ACCESSORIES**

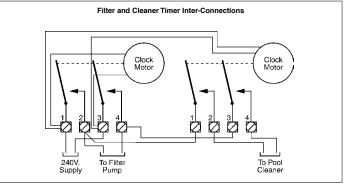
For accessories and replacement parts please see page 79.



#### **WIRING DIAGRAMS**







NOTES: 1. Grounding connections are not shown but must be provided. Refer to the National Electrical Code for details. 2. Diagrams above are only two of the many variations this Panel can accommodate.





Even the best laid plans for pool season can be sunk in an instant when an unexpected power surge occurs. Without the right surge protection device in place, transients and voltage surges can damage expensive pool equipment, leaving homeowners holding the bill for costly maintenance. But there's a simple way to prevent disaster.

## Ideal for Retrofits and New Construction

Designed for simple installation in a variety of settings, the PS3000 can be quickly wired into pool and spa breaker/automation panels or existing home electrical service panels for complete protection of all downstream equipment.

PS3000 units can also be paired with an Intermatic Load Center for added convenience and functionality. This is typically done in new pool builds, with the Load Center serving as the protecting central hub for connected pool and spa equipment.

# **Load Center**



# PS3000 SPD\*



#### **Common PS3000 Applications:**

- Pool and spa LED lighting Gas and electric high-efficiency heaters
- Single and variable speed pool pumps Pool automation systems
- Water feature pumps Chlorinators Suction cleaners Stereo and speaker systems Portable hot tubs

<sup>\*</sup> See page 61 for product information



# Control System with Transformer and Power or Load Center

MECHANICAL CONTROLS

These mechanical control systems include built-in transformers for ease of installation.

#### **Applications**

- Distribution/control panel Landscape lighting Motor control Pump control
- Underwater lighting

#### **Features**

- All-in-one control power for pool/spa installation
- Easy to wire
- Can house additional Intermatic mechanisms and components
- Control two-speed pumps with the T40604RT3
- Heavy-duty Type 3R metal indoor/outdoor power and load center
- Wiring devices may be installed in these Load Centers with the use of Standoffs, sold separately
- Knockout on the side for additional wiring device

Model #	Description	Mechanism Supply Voltage	Transformer		
			Watts	Input Voltage	Output Voltage
Power Center					
T10004RT1	Control Panel with 100 W Transformer and T104M Mechanism	240 VAC, 60 Hz	100	1 A, 120 VAC, 60 Hz	12, 13, 14 VAC
T10004RT3	Control Panel with 300 W Transformer and T104M Mechanism	240 VAC, 60 Hz	300	3 A, 120 VAC, 60 Hz	12, 13, 14 VAC
Load Center v	vith Eight Breaker Spaces				
T40000RT3	100 A Load Center Only with 300 W Transformer, 8-Breaker Spaces	-	300	-	-
T40003RT3	100 A Load Center with 300 W Transformer and T103M Mechanism, 8-Breaker Spaces	120 VAC, 60 Hz	300	3 A, 120 VAC, 60 Hz	12, 13, 14 VAC
T40004RT1	100 A Load Center with 100 W Transformer and T104M Mechanism, 8-Breaker Spaces	240 VAC, 60 Hz	100	1 A, 120 VAC, 60 Hz	12, 13, 14 VAC
T40004RT3	100 A Load Center with 300 W Transformer and T104M Mechanism, 8-Breaker Spaces	240 VAC, 60 Hz	300	3 A, 120 VAC, 60 Hz	12, 13, 14 VAC
T40604RT3	100 A Load Center with 300 W Transformer and T104M & T106M Mechanisms, 8-Breaker Spaces	240 VAC, 60 Hz	300	3 A, 120 VAC, 60 Hz	12, 13, 14 VAC

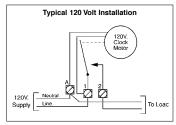
Ratings	
Power Center Rating	120-240 VAC, 60 Hz single-phase
Load Center Rating	100 A, 120-240 VAC, Single Phase, 60 Hz
Switch Type T40604RT3	DPST 1 NO/1 NC, DPST
Resistive	40 A, 120-240 VAC, 60 Hz
Inductive Ballast	40 A, 120-240 VAC, 60 Hz
Tungsten	40 A, 120-240 VAC, 60 Hz
Pilot Duty	1000 VA, 120-240 VAC, 60 Hz
Motor	2 HP, 24 FLA @ 120 VAC, 60 Hz, 5 HP, 28 FLA @ 240 VAC, 60 Hz
Operating Temperature	-40°F - 130°F (-40°C - 54°C)
Warranty	1-Year limited

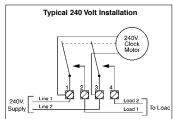
Dimensions	
Power Center H x W x D	12.875" x 12.875" x 4.75" (327 mm x 327 mm x 120.7 mm)
Load Center H x W x D	20.875" x 12.875" x 4.75" (530.2 mm x 327 mm x 120.7 mm)
Knockouts T10000R Series	
Bottom	(5) 1/8" - 1 1/8", (2) 1/8", (2) 1 1/8" - 1 3/8"
Left	(1) 1/8" - 1 1/8"
Right	(1) 1 3/4" x 2 3/4" for mounting switches and GFCI
Back	(1) 1/8" - 1 1/8", (1) 1 1/8" - 1 3/8"
Knockouts T40000R Series	
Bottom	(5) %" - 1 %", (4) %", (2) 1 %" - 1 %" - 1 %"
Left	(2) %" - 1 1%"
Right	(1) 1 3/4" x 2 3/4" for mounting switches and GFCI
Back	(4) 1/8" - 1 1/8", (2) 1 1/8" - 1 3/8"





#### **WIRING DIAGRAMS**





NOTES: 1. Grounding connections are not shown but must be provided. Refer to the National Electrical Code for details. 2. Diagrams above are only two of the many variations this Panel can accommodate.

## ACCESSORIES -

For accessories and replacement parts please see page 79.



# Align Equipment to Pool Needs with a **Next Generation Load Center Panel**



By combining the most versatile busbar design in the business with built-in safety transformer functionality, new Intermatic load center panels allow professionals to connect multiple pieces of pool equipment and an array of low-voltage underwater lights with ease. Unlike our standard panels, our next-gen panels are timer-less, making them an ideal choice for new construction projects.

From the outside, these new solutions blend right in. They feature a familiar dead front design and the same powder coat paint and color utilized in previous pool panel offerings.

Our next gen panels are designed for pool only applications that do not require a time clock provision which allows for more internal wiring space. These new panels offer reduced audible noise (in transformer versions) and come with device mounting brackets for switch/GFCI provisions. Updated side knockouts also accommodate larger in-use receptacle weatherproof covers for added convenience.











## **Next Generation Load Centers**

Need a solution for a basic pool with a variable speed pump? Look no further than the Intermatic next generation load center.

Tackle any pool project with the next generation Intermatic load centers. Designed versatility and ease of installation, these panels are built specifically for pool systems. They're the ideal choice for connecting underwater luminaires and essential pool equipment.



Model Number	Description	Transformer		
		Watts	Input Voltage	Output Voltage
P40000R5	125 Amp load center only	-	-	-
P40000RT1	100 Amp load center only with 100 Watt transformer	100	1 A 120 VAC 60Hz	12, 13, 14 VAC
P40000RT3	100 Amp load center only with 300 Watt transformer	300	3 A 120 VAC 60Hz	12, 13, 14 VAC

## LIKE TO KNOW MORE?

Scan the QR code to the right for a variety of helpful resources, including sell sheets, product instructions, installation videos and more.



Ratings	
Load Center Rating P40000R5	125 A, 120-240 VAC
P40000RT1 & P40000RT3 Enclosure Type	100 A, 120-240 VAC Outdoor Type 3R Metal
Operating Temperature	-40°F - 130°F (-40°C - 54°C)
Knockouts Bottom Left Right Back	(1) 1" - 1-¼", (2) ¾" - 1", (6) ½" - ¾" (2) ½" - ¾" (1) 1-¾" x 2 - ¾" for mounting switches and GFCI (1) ¾" -1", (2) ½" - ¾"
Warranty	1-Year limited



of the connection point.



#### SCAN TO LEARN MORE





Don't let your pool season plans fall into the deep end because of an unexpected power surge event – invest in the PS3000 Surge Protective Device from Intermatic.



# **Pool and Spa Surge Protective Device Type 1 or Type 2**PS3000

Mount the PS3000 to your pool electrical panel to protect all your expensive pool and spa equipment against power surges. Designed with trusted, state-of-the-art TPMOV® (Thermally Protected Metal Oxide Varistor) surge protection technology to eliminate the potentially hazardous failure modes that are commonly associated with standard MOV technology.

#### **Applications**

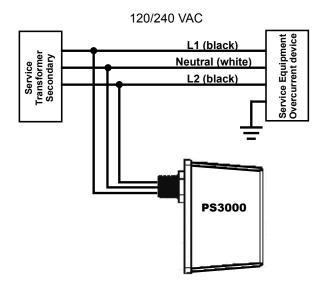
• Distribution panel • Surge protection

#### **Features**

- TPMOV® Surge Protection Technology
- UL Listed to ANSI/UL 1449, 4th edition
- 120/240 VAC single-phase SPD for use on a variety of pool equipment
- Green LED protection indicator
- Type 4X watertight and UV resistant plastic enclosure
- Three modes of protection
- Includes (3) 18", #10 AWG tinned copper leads
- · 3-year warranty
- \$7,500 connected equipment warranty

Model #	Wiring Configuration	
PS3000	L1, L2, L/N-G	

#### **Wiring Diagrams**





PS3000



Ratings	
Service Voltage	120/240 VAC Single-Phase
SPD Type	1, 2
Nominal Discharge Current (In)	20 kA
SCCR*	100 kA
Max Surge Current	50 kA
Voltage Protection Rating (VPR)	
L-N/G	700
L-L	1200
MCOV**	
L-N	150
L-L	300
Dimensions H x W x D	3.875" x 1.625" x 4.1875"
	(98 mm x 41 mm x 106.4 mm)
Warranty	3-Year limited

Typical distribution panel installation







PX50 PX100S



PX300

## Why Choose

# **PX Series Safety Transformers?**

Though similar products can share the same basic look and functionality, what's under the surface makes all the difference when it comes to reliability and value. For example, installing high-performance safety transformers can help streamline installations and ensure consistency from one season to the next, whereas an inferior solution can cause delays and maintenance headaches.

Intermatic safety transformers, such as the PX100, PX300 and COMBOConnect® Junction Box Transformer, are manufactured in an ISO-certified facility that includes more than 40 on-site specialty engineers and offer unique features that help them stand out in a crowded field.

## Designed for High-Performance, Built to Last

## Super Quiet Stainless Steel

Non-magnetic Stainless steel reduces audible hum in low-voltage lighting applications

# Automatic Breaker Reset

Built-in circuit protection will disconnect power to the transformer in case of defect or overload



**PX100S** 

Premium Construction

Manufactured in an

ISO-certified facility that

ISO-certified facility that includes more than 40 on-site specialty engineers

#### New Built-in Noise Filter

Reduces electronic noise and interference when used in low-voltage lighting applications

#### Wiring Flexibility

Extra space within the enclosure simplifies installations

#### **Safety Transformers**

PX SERIES

PX Series Safety Transformers are specifically designed to supply 12-14 VAC and are suitable for direct connection to underwater pool/spa lights. A grounded shield between the primary and secondary winding assures safe operation. Built-in circuit protection will disconnect power to the transformer in case of an overload.

#### **Applications**

· Landscape lighting · Underwater lighting

#### **Features**

- Built in noise filter reduces electronic noise and interference in low-voltage lighting applications
- All Intermatic transformers include extra space within the enclosure to simplify wiring and streamline installations
- All Intermatic Transformers include extra space within the enclosure to simplify wiring and streamline installations
- . Mounting brackets on the top and bottom
- Built-in circuit protection disconnects power temporarily in case of overload\*
- Complies with NEC Code 680.23 requirements for underwater luminaries
- Stainless steel options for quiet audible sound levels.

Model #	Input Voltage	Output Voltages	Watts
3R Beige Metal			
<b>PX50</b> .5 A, 120 VAC, 60 Hz			50 W
PX100	1 A, 120 VAC, 60 Hz		100 W
PX300	3 A, 120 VAC, 60 Hz		300 W
PX600	6 A, 120 VAC, 60 Hz	10.1/00 10.1/00 14.1/00	600 W
3R Stainless Steel		12 VAC, 13 VAC, 14 VAC	
PX50S	.5 A, 120 VAC, 60 Hz		50 W
PX100S	1 A, 120 VAC, 60 Hz		100 W
PX300S	3 A, 120 VAC, 60 Hz		300 W

\*Disconnection is not permanent; the transformer is equipped with a thermal protector. The circuit will "re-energize" when the transformer cools.



Ratings PX50, 100, 300	
Enclosure Dimensions H x W x D	7.25" x 5.25" x 4.5" (184.2 mm x 133 mm x 114.3 mm)
Knockout Dimensions	
Bottom	(4) combination 1/2" - 3/4"
Left	(2) combination ½" - ¾"
Right	(2) combination ½" - ¾"
Back	(2) combination ½" - ¾"
Warranty	1-Year limited



Ratings PX600	
Enclosure Dimensions H x W x D	10" x 10" x 5.375" (254 mm x 254 mm x 136.5 mm)
Knockout Dimensions	
Bottom	(2) combination 1/2" - 3/4", (4) combination 3/4" - 1"
Left	(2) combination ½" - ¾"
Right	(2) combination ½" - ¾"
Back	(2) combination ½" - ¾"
Warranty	1-Year limited





#### **COMBOCONNECT®**

PJBX52100

The COMBOCONNECT® blends the simplicity of a standard connection box with the power of a low-voltage transformer of 100 Watts.

#### **Applications**

• Landscape lighting • Underwater lighting

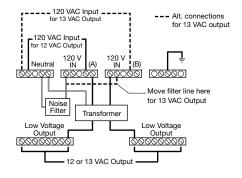
#### **Features**

- Patented design that combines a standard junction box with a built-in transformer
- Two high-voltage openings (one for inlet power, one to daisy chain to other j-boxes), five low-voltage openings (one more than typical larger junction boxes to better accommodate nicheless lights)
- Includes built-in 100 W safety transformer; Built-in electronic noise reduction
- Unit is 20 percent smaller than standard junction box and transformer components
- Connections are designed to be easily accessible
- Uses insulated terminals for wiring connections
- Mount via wall, post or rod (PA119 mounting bracket sold separately.)
- Complies with NEC Code 680.24 requirements for junction boxes and per NEC 411 for low-voltage landscape lighting
- 1-year warranty



Model	Light	Mounting	Output	Dimensions H x W x D
Number	Connections	Options	Voltage	
PJBX52100	5	Bracket, Post, Rod, Wall	12 VAC, 13 VAC	5" x 8" x 6" (127 mm x 203.2 mm x 152.4 mm)

#### WIRING LOCATIONS





#### **Pool/Spa Light Junction Boxes**

PJB Series

These polymeric junction boxes are code compliant and provide safe, reliable connections for low-voltage lights. Specially designed for pools, pool-spa combinations, and landscape applications. Junction boxes are for outdoor use only.

#### **Applications**

• Landscape Lighting • Underwater Lighting

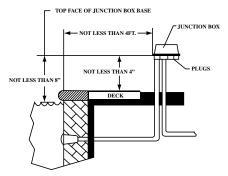
#### eatures

- $\bullet$  Accommodates flexible cords and non-metallic conduits from ½" to 1"
- Watertight, multi-fixture enclosure
- Easy access ground bar
- PA114 Wall/Post Mounting Bracket (sold separately)
- Complies with NEC Code 680.24 requirements for junction boxes
- 1-year warranty



Model Number	Light Connections	Mounting Options	Dimensions H x W x D
PJB2175	2	Progleat Poot Pod Wall	7.25" x 3" x 4" (184.2 mm x 76.2 mm x 101.6 mm)
PJB4175	4	Bracket, Post, Rod, Wall	8.75" x 5" x 4.625" (222.3 mm x 127 mm x 117.5 mm)

#### **INSTALLATION PJB2175 & PJB4175**



#### ACCESSORIES —

For accessories and replacement parts please see page 79.



# **Simplify Schedules**

# with Our All-Weather Wi-Fi Control



Users can also use the PE700 Series to set 7-Day ON/OFF schedules with built-in Astronomic and Daylight Saving Time adjustment.



Scan this qr code to download the Intermatic Connect App via the App Store and Google Play

alexa

## **Remote Input**


Enhance functionality by wiring a photocontrol/presence sensor (120-277 VAC) directly to the PE700 Series control, then apply an override to the chosen circuits. This means that the override can handle much larger loads as it now allows the control to handle the load directly while there is very little draw on the override itself.

for added convenience and efficiency.



#### **Simple Retrofit**

PE Series enclosure knockout sizes and locations are the same as legacy Intermatic enclosures, making it easy to upgrade



#### **LED Indicators**

LED indicators give users a visual cue to indicate the device's current state and connection status

#### **Independent Relay State**

works with the Google Assistar

Indicator light will be active when Normally Open relay is energized

#### **Connection Status:**

Solid green = connected Solid red = disconnected

Flashing green = attempting to connect

#### 2x or 3x SPDT Relays

Configurable for DPDT applications with an additional SPDT available; device includes up to 3 line-voltage remote inputs (PE723P 2-Circuit, PE733P 3-Circuit)



## 24-Hour 7-Day Electronic Wi-Fi Time Control

PE700 SERIES

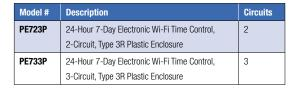
This general purpose 24-hour, 7-day timer control is capable of automatically switching loads according to a preset daily schedule. Simply wire to various downstream hard-wired pool equipment and turn these loads On and Off via schedule or manually through the Intermatic Connect Mobile App or Voice command.

#### **Applications**

• Motor control, Pool lighting control, Pump control

#### **Features**

- Schedule automatic ON/OFF operation of connected Pool equipment and make changes anywhere to suit your scheduled needs
- Controls pool pumps, pool and spa lighting, landscape lighting, pool sanitation, and other auxiliary equipment; Up to 96 ON/OFF events per day
- Simple retrofit knockout locations and sizes designed equivalently to Intermatic legacy time switch enclosures
- Remote access once connected to a Wi-Fi network, the PE700 series can be accessed via the Intermatic Connect app from any location
- Override inputs remotely extend or override active schedules at any time with a switch, photocontrol, presence sensor or via the Intermatic Connect app.
- Auto voltage automatic input voltage selection from 120 VAC to 277 VAC, 50/60 Hz
- Configurable relay outputs for multiple switching options (SPDT or DPDT)
- Service mode with optional timed-stop or timed-run feature. Locks external users out from controlling connected loads remotely.
- LED Status Indicators provides visual cue to indicate the devices current state and connection status
- Non-volatile EEPROM memory protects programing indefinitely





PE723P



PE733P



Ratings	
Input Voltage	120-277 VAC, 50/60 Hz
Class 2 Input	3 VDS 100 mA Total
NO Contacts	
Electronic Ballast (LED)	16 A
General Purpose	30 A
Motor Load	1 HP, 120 VAC; 2 HP 240 VAC
LRA	96 A, 120 VAC; 90 A 240 VAC
NC Contacts	
General Purpose	10 A @ 55° C, 5 A @ 70° C
Operating Temperature	-40°F - 158°F (-40°C - 70°C)
Dimensions	7.5" x 8.87" x 3"
	(25.4 mm x 225.30 mm x 76.2 mm)
Warranty	3-Year limited





PE103



P1403ME

## **Electronic Pump Motor Controller** with Seasonal Adjustment

PE103

Control 1 or 2 speed pumps and 1 auxiliary load with this 3-circuit programmable device. The seasonal adjustment feature can be programmed to automatically adjust filter pump ON/OFF schedules according to the season.

#### **Application**

• Motor control • Pump control

#### **Features**

- Saves up to 40% in monthly utility bills compared to standard timers
- Meets most rebate incentives
- Enables separate daily schedules
- Easy-to-follow on-screen setup for programming
- DST adjustment included
- Auto-voltage adjust
- Efficient low-speed operation for all seasons
- User programmable high and low-speed events
- 100+ hour supercapacitor memory retention
- Available with Type 3R indoor/outdoor lockable metal enclosure

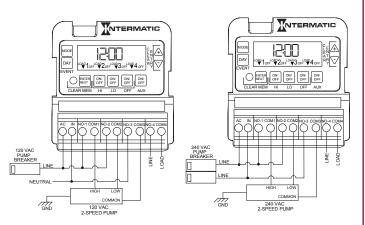
Model #	Description
PE103	Electronic Pump Motor Controller with Seasonal Adjustment, 4-Circuit, Type 3R Metal Enclosure
P1403ME	Electronic Pump Motor Controller with Seasonal Adjustment, 4-Circuit, Mechanism Only



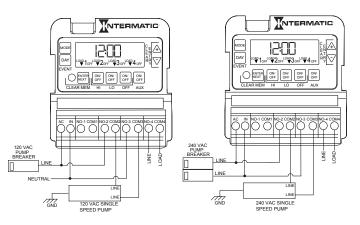


C US COMPLIANT	
Ratings	
Input Voltage	120-277 VAC, 50/60 Hz
Max ON/OFF Operations	3
Number Of Circuits	3
Max Power Consumption	7 W
Switch Type	4-SPST
Resistive	30 A @ 24 VAC, 120-277 VAC, 50/60 Hz; 20 A @ 28 VDC
Inductive	30 A @ 24 VAC, 120-277 VAC, 50/60 Hz
Tungsten	5 A @ 120-277 VAC, 50/60 Hz
Motor	16 FLA, 96 LRA @ 120 VAC, 50/60 Hz; 17 FLA, 80 LRA @ 240 VAC, 50/60 Hz
Warranty	1-Year limited

#### **2-SPEED PUMP WIRING DIAGRAMS**



#### **SINGLE SPEED PUMP WIRING DIAGRAMS**





## **Digital 3-Circuit Time Switch**

P153 SERIES

This multipurpose 24-hour control is capable of automatically switching loads according to a preset daily schedule. Controls single- and two-speed pumps and cleaner/booster pumps. Three ON/OFF events per circuit per day.

#### **Applications**

• Motor control • Pump control protection

#### **Features**

- Controls single- and two-speed pumps and cleaner/booster pumps
- Three ON/OFF events per circuit per day
- Seven preprogrammed modes, see chart below for details
- Freeze and heater protection
- LCD readout
- Multivoltage input and output
- Countdown and override features enable programs to be overridden and automatically resumed without requiring the user to reprogram the system

Model #	Description
P1353ME	24-Hour Time Control, 3-Circuit, Mechanism Only
PE153	24-Hour Electronic Time Control, 3-Circuit, Type 3R Metal Enclosure
PE153F	24-Hour Electronic Time Control, 3-Circuit, Freeze Protection Probe, Type 3R Metal Enclosure
PE153P	24-Hour Electronic Time Control, 3-Circuit, Type 3R Plastic Enclosure
PE153PF	24-Hour Electronic Time Control, 3-Circuit, Freeze Protection Probe, Type 3R Plastic Enclosure



Ratings		
Input Voltage	<b>ut Voltage</b> 120/240 VAC, 50/60 Hz	
Switch Type	3-SPST	
Resistive	17 A, 120/240 VAC, 50/60 Hz	
Tungsten	5 A, 120/240 VAC, 50/60 Hz	
Motor	80 LRA @ 120/240 VAC, 50/60 Hz; 17 FLA @ 120/240 VAC, 50/60 Hz	
Warranty	1-Year limited	

#### - 7 PREPROGRAMMED MODES -

Mode #	Switches Control	Additional Comments
1	Aux 1, Aux 2, Aux 3	_
2	Pump High, Pump Low, Aux 3	2-speed pump timing and protection
3	Pump, Aux 2, Booster/Cleaner Pump	Filter/cleaner pump timing and protection
4	Pump High, Pump Low, Booster/Cleaner Pump	2-speed and filter/cleaner pump timing and protection
5	Pump L1, Pump L2, Aux 3	1st and 2nd switch controls a 240 VAC pump, where L1 and L2 are disconnected when the pump is OFF
6	Aux 1, Aux 2, Aux 3 Heater green mode	Identical to Mode 1, with capability to run a heater when the filter pump is manually turned ON only This mode is ideal for connecting Circuit 1 to a circulation pump in a spa *
7	Pump High, Pump Low, Common Hot Leg	Identical to Mode 2, with the capability to break both hot lines of a 240 VAC two-speed pump connection

<sup>\*</sup> When spa is not in use, the clock does not turn the heater ON. When spa is in use, the heater can be activated by manually switching Circuit 1 ON



PE153



PE153PF



P1353ME

#### **ACCESSORIES**

For accessories and replacement parts please see page 79.







PE20000

# 60 A Pool/Spa Control System with Type 3R Load Center

PE20000 SERIES

This system can be used as a load center only, or add mechanisms or wiring devices for complete control systems.

#### **Applications**

• Distribution/control panel

## Features

- Four breaker spaces
- 3-SPST mechanism (P1353ME) controls single- and two-speed filter pumps, cleaner/ booster pumps and pool/spa landscape lighting
- Includes low voltage wiring compartment.
- Load center dead front has two knockouts for switches or GFCls
- Wiring devices may be installed in these load centers with the use of Standoffs, sold separately
- Also compatible with T100 Series

Model Number	Description	
PE20000	60 A Load Center	
PE25300F	60 A Load Center with P1353ME Mechanism and Freeze Protection Probe	
PE25300	60 A Load Center with P1353ME Mechanism	



Ratings	
Input Voltage	120/240 VAC, 50/60 Hz
Switch Type	3-SPST
Resistive	17 A, 120/240 VAC, 50/60 Hz
Tungsten	5 A, 120/240 VAC, 50/60 Hz
Motor	80 LRA @ 120/240 VAC, 50/60 Hz; 17 FLA @ 120/240 VAC, 50/60 Hz
Auxiliary Switch	2 A, 24 VAC
Enclosure Dimensions H x W x D	16.875" x 10.875" x 4.75" (428.6 mm x 276.2 mm x 120.7 mm)
Knockout Dimensions	See PE3000 Series Ratings
Warranty	1-Year limited





PE30000

PE35300

# 80 A Pool/Spa Control System with Type 3R Load Center

PE30000 SERIES

This system can be used as a load center only, or add mechanisms or wiring devices for complete control systems.

#### **Applications**

• Distribution/control panel

#### **Features**

- · Eight breaker spaces
- 3-SPST mechanism (P1353ME) controls single and two-speed filter pumps, cleaner/ booster pumps and pool/spa landscape lighting
- · Includes low voltage wiring compartment.
- Load center dead front has four knockouts for switches or GFCls
- Transformer option provides low-voltage for LED lights
- Wiring devices may be installed in these load centers with the use of Standoffs, sold separately
- Also compatible with T100 Series

Model Number	Description
PE30000	80 A Load Center
PE30000T3	80 A Load Center with 300 W Transformer
PE35300	80 A Load Center with P1353ME Mechanism



Ratings	
Input Voltage	120/240 VAC, 50/60 Hz
Switch Type	3-SPST
Resistive	17 A, 120/240 VAC, 50/60 Hz
Tungsten	5 A, 120/240 VAC, 50/60 Hz
Motor	80 LRA, 17 FLA @ 120/240 VAC, 50/60 Hz
Auxiliary Switch	2 A, 24 VAC
Enclosure Dimensions H x W x D	22.875" x 14.875" x 4.75" (581 mm x 377.8 mm x 120.7 mm)
Knockout Dimensions	
Bottom	(1) 1 1/8" diameter hole, (6) 1/2" - 3/4", (3) 3/4" - 1"
Left	(2) 1/2" - 3/4"
Right	(1) 1 ¾" x 2 ¾"
Back	(1) ¾" - 1"
Warranty	1-Year limited

## ACCESSORIES

For accessories and replacement parts please see page 79.



#### **Remotely Operated Control System**

RC2163BFE POOL/SPA COMBINATION CONTROL PANEL

This system controls Pool / Spa valve rotation, heater, single speed pump, and 120 V blowers.

#### **Applications**

• Heater thermostat control • Motor control • Pump control

#### **Features**

- Eight breaker spaces
- Use spring wound timer, toggle switch, wireless receiver/transmitter to operate equipment
- 3-Wire heater control
- (2) PE24GVA 24-V valve actuators included
- Heavy-duty Type 3R metal indoor/outdoor load center

Model Number	Description
RC2163BFE	Pool/Spa Remotely Operated Combination Control System

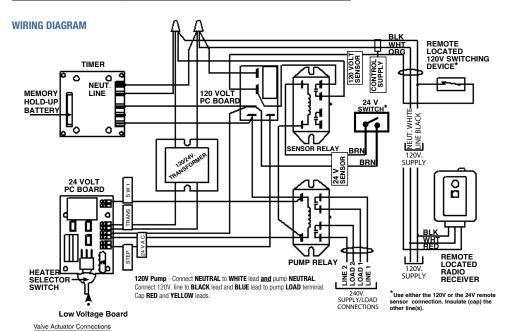
Note: Remote switch not included.



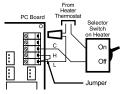
Ratings	
Load Center Rating	100 A, 120/240 VAC or 120/208 VAC, Single Phase, 60 Hz
Input Voltage	120/240 VAC, 60 Hz
Motor Load Ratings Single Speed	1 1/2 HP @ 120 VAC, 3 HP @ 240 VAC, 60 Hz
No. of Actuator Connections	3 (simultaneous rotation)
Dimensions H x W x D	16.875" x 10.875" x 4.75" (428.6 mm x 276.2 mm x 120.7 mm)
Warranty	1-Year limited



RC2163BFE

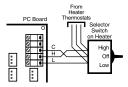






- Connect two 18 gauge wires in SERIES with Heater's Selector Switches.
- 2. Connect one of the wires to terminal "C" and the other to terminal "L". INSTALL JUMPER BETWEEN TERMINALS "L" AND "H" .
- 3. Leave heater switch in ON position.

#### **Dual Thermostat Heater**



- Connect three 18 gauge wires in PARALLEL with Heater's Selector Switches.
- Connect the wire from central post (Common) of heater switch to terminal "C", High to "H" and low to "I"
- 3. Leave heater switch in OFF position.



8



PA122

## **Water/Solar Temperature Sensor**

PA122

#### **FEATURES**

- Monitors pool/spa water temperature to control conventional gas or electric heating
- Monitors water temperature for solar heating/cooling
- 1-year warranty

Model #	Description
PA122	Water/Solar Temperature Sensor, 10k OHM, For
	MultiWave systems



**Freeze Probe Kit** 

178PA28A

#### **FEATURES**

- Monitors outside air temperature
- Protects pool/spa equipment and plumbing
- Perfect for below-freezing outdoor environments
- 1-year warranty

Model #	Description
178PA28A	Freeze Probe Kit, 10k OHM, For MultiWave systems





P4043ME

PE140

#### **Valve Actuator Controls**

P4043ME

This switching device is most suited for controlling electronic valve actuators which direct the flow of water to water features, fountains, slides, etc. It can also be used with a spring wound timer or simple switch to control fountains or other aquatic features.

#### **APPLICATIONS**

Valve control

#### **FEATURES**

- Easily snaps into most existing Intermatic enclosures with available mechanism support bracket
- Controls up to three valve actuators (simultaneous rotation)
- Switches heater thermostat HIGH/LOW
- · Remote control capabilities\*

\*Switch not included

Model # Description	
P4043ME	Valve Actuator Control - Mechanism Only
PE140	Valve Actuator Control, Type 3R Metal Enclosure



Ratings	
Input Voltage	120/240 VAC, 50/60 Hz
Valve Actuator Supply	24 VAC, 40 VA
Warranty	1-Year limited



#### **Next Gen 24-Volt Valve Actuator**

PE24GVA

The Intermatic® PE24GVA valve actuator is designed for today's pool automation systems. It is fully adjustable with a simplified tool-less setup. This valve actuator was designed specifically with the installers and pool owners in mind. The spin and set cams make it a breeze to work with. These valve actuators are compatible with all pool/spa valves currently offered in the industry and will retrofit into all pool/spa control systems.

#### **APPLICATIONS**

Valve control

#### **FEATURES**

- Reliable control of 2-way and 3-way diverter valves
- Easy-to-adjust cam rotates valves to multiple settings
- Compatible with all pool/spa valves and controls

Model #	Description
PE24GVA	24-Volt Valve Actuator



Ratings	
Valve Actuator Supply	24 VAC, 60 Hz
Amp	0.75 A
Cord Length	25 ft
Warranty	1-Year limited









#### 12T PF1222TB1

#### **Ratings** 120/240 VAC, 60 Hz, Single-Phase **Power Center Rating Load Center Rating** 60 A Max, 120-240 VAC, Single Phase 60 Hz **Operating Voltage** 240 VAC, 60 Hz **DPST** Switch Type Resistive 17 A, 240 VAC, 60 Hz Motor 3 HP, 240 VAC, 60 Hz **Thermostat Range** 33°F - 42°F (0.5°C - 5.6°C) **Power Center Dimensions** 12" x 12.875" x 4.25" HxWxD (304.8 mm x 327 mm x 108 mm) **Load Center Dimensions** 16.875" x 10.875" x 4.75" HxWxD (428.6 mm x 276.2 mm x 120.7 mm) Warranty 1-Year limited

# **Control System with Freeze Protection and Power or Load Center**

PF1100 & PF1200 SERIES MECHANICAL PANELS

Protects pool/spa equipment against freeze damage.

#### **APPLICATIONS**

• Protection • Pump control

#### **FEATURES**

- · GFCI and switch mounting capabilities
- Turns pump and heater ON when outdoor temperature drops below user-adjustable setpoint on thermostat
- Heavy-duty Type 3R metal indoor/outdoor enclosure

Model #	Description	Heater Protection
PF1112T	Freeze Protection Control Center with Timer and Thermostat for 240V Applications, Type 3R Metal Enclosure	No
PF1202T	Freeze Protection Control Center with 2 Timers and Thermostat for 240V Cleaner Applications, Type 3R Metal Enclosure	No
PF1222TB1*	Freeze Protection 4/8 Breaker Base Panel with 2 Timers and Thermostat for 240V Cleaner Applications, Heater Protection, Type 3R Metal Enclosure	Yes

\*Four breaker spaces and heater protection

Note: Wiring devices may be installed in these Load Centers with the use of Standoffs.





PF1102M

PF1102T



Ratings	
Operating Voltage PF1102 PF1103	240 VAC, 60 Hz 120-240 VAC, 60 Hz
HP PF1102 PF1103	3 HP @ 240 VAC, 60 Hz 1 1/2 HP @ 120 VAC, 3 HP @ 240 VAC, 60 Hz
Thermostat Range	33°F - 42°F (0.5°C - 5.6°C
Enclosure Dimensions H x W x D	9.625" x 5.75" x 3.625" (244.5 mm x 146.1 mm x 92.1 mm)
Knockout Dimensions Bottom Left Back Right	(2) ½" - ¾" (1) ½" - ¾" (4) ½" - ¾", (1) ½" - ¾" (1) ½" - ¾"
Warranty	1-Year limited

## **Single-Circuit Freeze Protection Controls**

PF1100 MECHANICAL SERIES

Protects pool/spa equipment against freeze damage. Turns pump and heater on when the outdoor temperature drops. Integrated adjustable thermostat.

#### **APPLICATIONS**

• Protection • Pump control

#### **FEATURES**

- Turn pump and heater ON when outdoor temperature drops below user-adjustable setpoint on thermostat
- Models with or without mechanical timer mechanism
- Heavy-duty metallic rainproof enclosure
- For use with pool and spa, pond, fountain or marina type applications

Model #	Description
PF1102M*	Freeze Protection Thermostat only for 240V Applications, Mechanism
PF1102	Freeze Protection Thermostat only for 240V Applications, Type 3R Metal Enclosure
PF1103	Freeze Protection Thermostat only for 120/240V Applications, Type 3R Metal Enclosure
PF1102MT	Freeze Protection Timer with Thermostat for 240V Applications, Mechanism
PF1103MT*	Freeze Protection Timer with Thermostat for 120/240V Applications, Mechanism
PF1102T	Freeze Protection Timer with Thermostat for 240V Applications, Type 3R Metal Enclosure
PF1103T	Freeze Protection Timer with Thermostat for 120/240V Applications, Type 3R Metal Enclosure

\*Neutral must be installed



#### **Outdoor Radio Receivers**

RC600 SERIES

Control loads with the receiver mounted ON/OFF button or wirelessly via a remote transmitter. For indoor/outdoor use. Turn your pool lights on from any spot around your house.

#### **APPLICATIONS**

• Motor control • Pump control • Lighting

#### **FEATURES**

- Respond to handheld transmitter (provided separately below)
- For indoor/outdoor use
- Handle a variety of switching applications
- Enable connected loads to be turned ON/OFF remotely
- Maximum range 100 ft
- Beige outdoor grade plastic enclosure

Model #	Description
RC613	Radio Receiver with manual ON/OFF button
RC613L	Radio Receiver with manual ON/OFF button (3) 36" Long Leads
RC613R	Heavy-Duty Receiver Module with Manual ON/OFF button



Ratings	
RC613/RC613L	
Switch Type	SPST
Resistive	20 A, 120 VAC, 60 Hz
Tungsten	10 A, 1200 W, 60 Hz
Motor	1 HP, 120 VAC, 60 Hz
RC613R	
Switch Type	DPST
Resistive	30 A, 120/240 VAC, 60 Hz
Tungsten	12.5 A, 1500 W, 60 Hz
Motor	1 1/2 HP @ 120 VAC, 3 HP @ 240 VAC, 60 Hz
Enclosure H x W x D	
RC613/RC613L	4.5" x 3" x 1.75" (114.3 mm x 76.2 mm x 44.5 mm)
RC613R	8" x 4.25" x 3.375" (203.2 mm x 108 mm x 85.7 mm)
Warranty	1-Year limited

#### **Handheld 3-Channel Radio Transmitter**

RC939

Transmit signals to the RC family of radio receivers for remote ON/OFF control. Controls shared pool/spa equipment including booster pump. Operates up to three RC600 series receivers.

#### **APPLICATIONS**

• Motor control • Pump control • Lighting

#### **FEATURES**

- Operates up to three RC600 Series receivers
- Range 100 ft.
- Replaceable battery

Model #	Description	Range	Battery
RC939	Handheld 3-Channel Radio Transmitter	100 ft*	CR2032

\*Range depends on many factors including age of battery, proximity of large metal objects, location of receiver, and environmental conditions at the time of transmission.



RC939



Ratings		
Dimensions H x W x D 2.5" x 1.25" x ½"		
(63.5 mm x 31.8 mm x 12.7 mm)		
Warranty	1-Year limited	

#### **ACCESSORIES**

For accessories and replacement parts please see page 79.





# (I) US

RC2343PT

Ratings		
Input Voltage	120-240 VAC, 60 Hz	
Switch Type	4-Function	
Switch Ratings (Each Circuit)		
Resistive	20 A, 120/240 VAC, 60 Hz	
Motor	1 HP, 120 VAC, 60 Hz, 2 HP, 240 VAC, 60 Hz	
Enclosure H x W x D	9 %" x 5 ¾" x 3 %"	
	(244.5 mm x 146.1 mm x 92.1 mm)	
Warranty	1-Year limited	

#### **Multifunction Air Switches with 24-Hour Timer**

RC2000 SERIES

Control ON/OFF timing safely, without electricity, near the water.

#### **APPLICATIONS**

•Pump control • Motor control

#### **FEATURES**

- Remote control for one or two separate loads
- Multiple ON/OFF settings per day
- Flexible air hose (RC117 sold separately) enables operation up to 100 feet
- Type 3R plastic indoor/outdoor enclosure
- Requires a neutral

Model #	Description	
RC2343PT	One or Two Speed Pump and Blower OM/OFF with Timer	







RC127B

#### **Air Switches and Accessories**

**RC SERIES** 

Used for air controlled equipment

#### **APPLICATIONS**

• Motor control • Pump control

#### **FEATURES**

• Replaces existing buttons and accessories







RC510

Model #	Description	
RC4G	1" Gunite Air Button - 100 ft Range	
RC6F	1 ½" Fiberglass Air Button - 100 ft Range	
RC117	Air Tubing - 75 ft Length	
RC127B	Air Tubing and Air Button (RC4G) - 75 ft Length	
RC150	Air Tubing - 500 ft Length	
RC510	Air Tubing Coupler (pack of 10)	

### **ACCESSORIES**

For additional accessories and replacement parts please see page 79.











PB913N66/PB914N66

PB913N84/ PB914N84

#### **Panel Mount Timers**

PB SERIES

These timers provide automatic control for pumps, cleaners and other types of loads. Timers have three-way mounting; flush in round opening, raised in rectangular opening or on base. Quick connect terminals for easy installation.

#### **APPLICATIONS**

• Motor control • Pump control

#### **FEATURES**

- Automated control for pumps, cleaners and other types of loads
- 3 different mounting methods
- Quick connect terminals for easy installation
- 24-hour timing cycle MIN ON time 1-hr, MAX ON time 23-hr, 30-min intervals
- 7-day timing cycle 6 to 162-hr ON time, 3-hr intervals

Model #	Description	Input Voltage	No. of Trippers	Manual Override	
Without Ma	Without Manual Override				
PB873MKZ	7-Day 120V Mechanical Panel Mount Timer, 56 Trippers	120 VAC, 60 Hz	56	No	
PB913N	24-Hour 120V Mechanical Panel Mount Timer, 48 Trippers	120 VAC, 60 Hz	48	No	
PB914N	24-Hour 208-277 V Mechanical Panel Mount Timer, 48 Trippers	208-277 VAC, 60 Hz	48	No	
With Manua	l Override				
PB913N66	24-Hour 120V Mechanical Panel Mount Timer with Manual Override, 48 Trippers	120 VAC, 60 Hz	48	Yes	
PB914N66	24-Hour 208-277 V Mechanical Panel Mount Timer with Manual Override, 48 Trippers	208-277 VAC, 60 Hz	48	Yes	
PB913N84	24-Hour 120V Mechanical Panel Mount Timer with Manual Override, 4 Trippers	120 VAC, 60 Hz	4	Yes	
PB914N84	24-Hour 208-277V Mechanical Panel Mount Timer with Manual Override, 4 Trippers	208-277 VAC, 60 Hz	4	Yes	



Ratings		
Switch Type	SPST	
Resistive	20 A (16 A*), 120-277 VAC, 60 Hz	
Tungsten	1250 W, 125 VAC, 60 Hz	
Pilot Duty	<b>Duty</b> 360 VA, 120-240 VAC, 60 Hz	
Motor	1 HP, 16 FLA @ 120 VAC, 60 Hz, 2 HP, 12 FLA @ 240 VAC, 60 Hz	
Quick Connect Terminals	(4) 1/4" male (2) for load (2) for independent clock motor, Terminals	
Dimensions H x W x D	3.333" x 2.813" x 1.953" (84.6 mm x 71.4 mm x 49.6 mm)	
Warranty	1-Year limited	

\*(16A) CSA

### **ACCESSORIES**

For accessories and replacement parts please see page 79.





# c (VL) us

Ratings	
Operating Voltage	120 VAC, 60 Hz
Resistive	15 A, 120 VAC, 60 Hz
Inductive	12 A, 120 VAC, 60 Hz
Motor	1/2 HP @ 120 VAC, 60 Hz
Dimensions H x W x D	3 ¾6" x 3 ¾6" x 2 ¼" (81 mm x 84 mm x 57 m)
Warranty	1-Year limited

#### **Digital Landscape Timer**

DT200LT SERIES

Digital 24-hour landscape timer with DST, rated for use in low voltage transformers up to 1200W featuring ON programming at Dusk or predetermined time and OFF at Dawn or predetermined time.

#### **APPLICATIONS**

- Indoor lighting control Outdoor lighting control Landscape water control **FEATURES**
- Factory set AUTO DST option takes the hassle out of Daylight Saving Time adjustments
- One push, programming override for homeowner convenience
- Rated for use in low voltage transformers up to 1200 W
- An operating temperature range of -40° F to 122° F (-40° C to 50° C) for steady performance in all types of climates
- Two included LR44 batteries retain the correct time and settings for up to three months without power
- Use with UL Certified Type 3R enclosure (sold separately)
- Intermatic Linesync technology provides accurate timing for years

Model #	Amp/Supply Voltage	Rcpt/Plug	
DT200LT	15 A, 120 VAC, 60 Hz	5-15	



# Outdoor Mechanical Plug-In Timers With Built-In Enclosure

P1100 SERIES

These plug-in timers are grounded and utilize a flip-open enclosure rated for outdoor use. These heavy-duty timers are great for providing timer function to pumps, landscaping or holiday lighting. 24-hour timers come with 2 On and 2 Off settings.

#### **APPLICATIONS**

- Outdoor lighting control Landscape water control Pool pump
- Outdoor Water Fountains

#### **FEATURES**

- 2 ON/2 OFF settings per day with removable trippers, more ON/OFF events with addition of extra trippers
- Minimum 30-min ON/OFF time
- Built into outdoor rated enclosure with clear or black flip cover
- Grounded standard or locking type style NEMA plug and receptacle
- · Plugs directly into wall outlet

Model #	Rcpt/Plug	Cord Length	Cover
P1101	5-15	22"	Black
P1121	5-15	13"	Black
P1131	L5-20 <b>(b)</b>	22"	Black



t us			
Ratings	P1101	P1121	P1131
Resistive	15 A, 120 VAC, 60 Hz	15 A, 120 VAC, 60 Hz	20 A, 120 VAC, 60 Hz
Tungsten/ Incandescent	1800 W, 120 VAC, 60 Hz	1800 W, 120 VAC, 60 Hz	-
FLA/LRA	1 HP, 15 FLA, 90 LRA @ 120 VAC	1 HP, 15 FLA, 90 LRA @ 120 VAC	1 HP, 16 FLA, 96 LRA @ 120 VAC
Dimensions H x W x D	5 %" x 5 1/6" x 2 1/2" (137 mm x 130 mm x 64 mm)	5 %" x 3 %" x 3 ¼" (143 mm x 92 mm x 83 mm)	5 %" x 5 1/8" x 2 1/2" (137 mm x 130 mm x 64 mm)
Warranty	1-Year limited	1-Year limited	1-Year limited



#### **Electronic Panel Mount Timers**

#### PB300 SERIES

These compact Electronic Timers are specially suited for applications where equipment needs to be cycled ON and OFF up to 8 times per day, and where automatic operation of the equipment requires occasional override by someone other than a qualified service professional. They offer rugged construction, resistance to surges and humidity, operate between wide temperature extremes and come with a 5 year service life replaceable lithium battery. A light indicator illuminates when the timer is in the ON position. Select feature allows timers to be continuously ON, OFF or in AUTO mode.

#### **APPLICATIONS**

• Motor control • Pump control

#### **FEATURES**

- 24-hour and 7-day models
- Turn equipment ON/OFF up to 8 times per day
- Select feature enables timers to be continuously in ON/OFF/AUTO mode
- · Rugged construction
- · Beige, plastic enclosure
- 3-year service life replaceable lithium battery

Model #	Resistive/Supply Voltage	HP/FLA		
24 hour	24 hour			
PB313E	16 A, 120 VAC, 50/60 Hz	1/2 HP, 8 FLA @ 120 VAC, 50/60 Hz		
PB313EK*	16 A, 120 VAC, 50/60 Hz	1/2 HP, 8 FLA @ 120 VAC, 50/60 Hz		
PB314E	16 A, 240 VAC, 50/60 Hz	1/2 HP, 8 FLA @ 240 VAC, 50/60 Hz		
PB314EK*	16 A, 240 VAC, 50/60 Hz	1/2 HP, 8 FLA @ 240 VAC, 50/60 Hz		
7 day				
PB373E**	20 A, 120 VAC, 50/60 Hz	1 HP, 16 FLA @ 120 VAC, 50/60 Hz		
PB374E**	20 A, 240 VAC, 50/60 Hz	2 HP, 12 FLA @ 240 VAC, 50/60 Hz		

<sup>\*</sup>EK models are replacement kits for PB Series timers.





PB313E

PB373E



Ratings	
Switch Type	
24-Hour Model	SPDT
7-Day Models	SPST
Dimensions	2.375" x 2.375" x 1.0625"
H x W x D	(60.3 mm x 60.3 mm x 27 mm)
Warranty	1-Year limited

#### **Electronic Time Switch Mechanisms**

#### P7103ME

These digital time switches allow multiple ON/OFF cycles within a 24-hour time period for up to seven days.

#### **APPLICATIONS**

• Motor control • Pump control

#### **FEATURES**

- Turn equipment ON/OFF up to 8 times per day
- To-the-minute programming accuracy
- Dual-voltage input (3-wire)
- Timer override
- Select feature enables timers to be continuously in ON/OFF/AUTO mode
- 3-year service life, replaceable lithium battery

Model #	Description
P7103ME	7-Day Electronic Time Switch Mechanism - Mechanism Only

\*Standard mechanism fits in all standard Intermatic enclosures and power and load centers.



P7103ME



Ratings	
Input Voltage	120 VAC, 50/60 Hz
Switch Type	DPST
Resistive	20 A, 120/240 VAC, 50/60 Hz
Tungsten	12.5 A (1500 W), 120 VAC, 50/60 Hz
Motor	1 1/2 HP @ 120 VAC, 50/60 Hz; 3 HP @ 240 VAC, 50/60 Hz
Dimensions H x W x D	9.4375" x 6.5" x 3.6875" (239.7 mm x 165.1 mm x 93.7 mm)
Warranty	1-Year limited



<sup>\*\*</sup>Output voltage is same as supply.





Ratings	
Resistive	15 A, 1800 W, 60 Hz
Tungsten	15 A, 1800 W, 60 Hz
Motor	1 HP, 15 FLA, 90 LRA @ 120 VAC
Dimensions H x W x D	9.375" x 5.5" x 4" (238.1 mm x 139.7 mm x 101.6 mm)
Cord	3 wire, outdoor grade, 24" with grounded plug
Warranty	1-Year limited

#### **Two-Circuit Portable Outdoor Timers**

P1200 SERIES

Use these convenient plug-in timers instead of hard-wired controls. They offer plug-in receptacles for convenience and ease of use. They have built-in GFCl protected circuits.

#### **APPLICATIONS**

• Landscape lighting • Motor control • Pump control

#### **FEATURES**

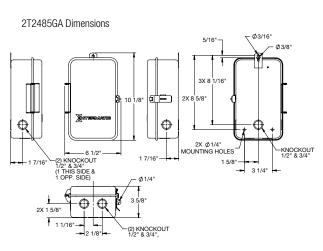
- 24-hour with 23 ½-hour MAX ON time
- Timed circuit controlled by timer
- Timed and photocontrol circuit controlled by photocell and timer (P1251P only)
- Built-in GFCI protected circuits and three-prong grounded plug for time switch supply
- Type 3R plastic indoor/outdoor enclosure
- 2 ON/OFF trippers standard
- Accepts up to 12 sets of trippers

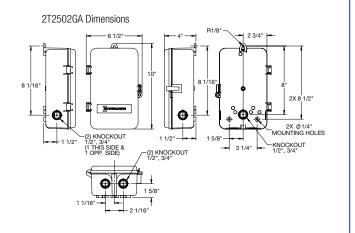
Model #	Photocontrol	Rect/Plug
P1251P	Yes	5-15
P1261P	No	5-15

## **ENCLOSURES**



Model #	Description
2T2483GR	Flush Mount Metal, Type 1
2T2485GA	Case-Outdoor, Type 3R Metal, Beige
2T2502GA	Case-Outdoor, Type 3R Plastic, Beige
2T2503A	Case-Outdoor, Type 3R Plastic, Beige





# ACCESSORIES .

Model #	Description
11900085	Transformer - 100 W, 120 V, 60 Hz
12400066	Insulator for 3-Circuit Timers
12400139A	Insulator breaker base 4 pole
124-00140A	Insulator breaker base 8-pole
107HB254	Green (ON) tripper for HB11, HB1113RC, HB1116R, HB3116R8, P1121 (Outdoor)
107HB255	Red (OFF) tripper for HB11, HB1113RC, HB1116R, HB3116R8, P1121 (Outdoor)
124T1952	Insulator (Black) for Double-Pole Time Switch (T103, T104, T105, T173, T174, T175, T176, T185, WH40)
124T2411A	Insulator for Mechanical Time Switches - 10 Pack
133RC1144	Pressure Sensing Momentary Air Switch - 3 A
143RC140	Relay - 4-Function Stepper
143RC151	Relay - DPST, 3 HP, 24 VAC
143T145A	Relay - DPST, 3 HP, 24 VDC
119T267	Transformer - 100 W, 120 V, 60 Hz
119T340	Transformer - 300 W, 120 V, 60 Hz
143T135	Relay - DPST, 3 HP, 240 VAC
143T136	Relay - DPST, 3 HP, 120 VAC
156PB10398A	Trippers - Clip, ON/OFF, 24-Hr for PB and PF1100 Series
156T1978A	Extra/replacement trippers 1 ON and 1 OFF
156T4042A	Fireman Switch
156T6738A	Orange Vinyl Cushion/Insulator for Time Switch Manual Lever, 10 pack
178PA28A	Freeze Probe Kit, 10k OHM, For MultiWave systems
178T24	Freeze Protection Thermostat
178T26A	TSTAT ASY-FREEZE PROTECT (contains 178T24) For PF1xxx Freeze Protection units
21T156A	Spacer-Standoff, 3" long - 4 pack
21T166A	Spacer-Standoff, 3" long - 2 pack
22T904A	Breaker Hold-Down Kit (If breaker is used as a backfed device)
6LV1352	Light Shield Accessory for EK4036S, EK4436SM, K4000 Series Button Photocontrols
PA102	Switch Assembly with Thermostat and Relay
PA114	Mounting Bracket for Pool/Spa Light Junction Boxes
PA115	Trippers - OFF - 25 pack
PA117	Replacement Latch Kit
PA119	Mounting Bracket for PJBX52100 COMBOConnect®
PA122	Water/Solar Temperature Sensor, 10k OHM, For MultiWave systems
PE653	5 Circuit Wireless Receiver Multi-wave
PE953	Wireless Remote, MultiWave systems
WG1570-10	WG1570-10
WG1573-10D	208-277 VAC, 60 Hz Motor for T102, T104, T106, T172, T174, WH40
WP1000C	Plastic In-Use Weatherproof Cover, Single-Gang, Vrt, 2.25" Clear
WP5100C	Extra-Duty Plastic In-Use Weatherproof Cover, Single-Gang, Vrt/Hrz, 2.75" Clear







PA119

22T904A





143T135

143RC140





PA115

156PB10398A





178T24

119--00085

NOTES -
110120



NOTES
NOTEO



NOTES -



NOTES -	
NOTES	
<u> </u>	- 10
4	
Transfer of the control of the contr	
2	
	-
	150
	-
	_
	Fuel
	-
	-
	-
	-
	-
	- 15



Intermatic Incorporated Global Headquarters 1950 Innovation Way, Suite 300 Libertyville, IL 60048 www.intermatic.com +1 815 675 7000

Intermatic de Mexico S. de R.L. de C.V. Juárez Manufacturing AV. Don Manuel Talamas No. 405. Parque Industrial Indepdencia I. Juarez, CP 32575 Mexico

Intermatic Incorporated El Paso Warehouse/Distribution 12429 Rojas Drive El Paso, TX 79928 Intermatic Canada ULC Canadian Sales Office 1200 Cardiff Boulevard Mississauga, Ontario L5S 1P6 Canada +1 905 696 7621

Africa/Asia/South & West Europe/ Middle East/United Kingdom Intermatic UK Limited United Kingdom +44 7845 669135

Intermatic Far East LLC
Asia Sales Office
Intermatic Far East
Enterprise Square 1002 Tower 3
9 Sheung Yuet RD
Kowloon, Hong Kong
+852 2340 3209

Heat Pumps | Filters | Timers | Transformers | Load Centers | Pumps | Spa Air Blowers | Automation Systems



